

Since accounting policies were changed effective from the first quarter under review, percentage of change from the previous fiscal year and that from the same quarter of the previous fiscal year were calculated using the figures after retroactive adjustments.

Disclaimer Regarding Forward-looking Statements

Any statements in this presentation document, other than those of historical fact, are forward-looking statements about the future performance of Resorttrust, inc. and its group companies, which are based on management's assumptions and beliefs in light of information currently available, and involve risks and uncertainties. Actual results may differ materially from these forecasts.

Topics for the year ending March 31, 2015

- (1) Opened the private nursing home"Trust Garden Todoroki"(Tokyo Setagaya) (April 1, 2014)
- (2) Started running "Mega Solar Nasu Shirakawa" (Fukushima) (April 1, 2014)
- (3) Started operating the Private Nursing Home"Yuga Higashiminemachi (Ota-ku, Tokyo)" (May 1, 2014)
- (4) Notice of Dividend Forecast (Dividend Increase) of the Fiscal Year Ending March, 2015(May 15, 2014)
- (5) Holding of the Resorttrust Ladies golf championship(was held at Kansai Golf Club from May 30 to June 1, 2014)
- (6)Notice of Conclusion of a strategic alliance with Inspilato LLC,managed to Luxuary Membership Resorts (July 1, 2014)
- (7)Notice of Adjustment to the conversion price of the yen-denominated convertible bonds with stock acquisition rights maturing in 2018 (July 15, 2014)
- (8) Notice of Acquisition of Noncurrent Assets for a New Hotel at Hamamatsu in Shizuoka Prefecture (July 29, 2014)
- (9) Notice concerning the purchase and sale agreement "The Kahala Hotel & Resort" in United States, Hawaii including certain conditions precedent(July 31, 2014) Resorttrust Hawaii, LLC acquired real property(Oct 14, 2014)
- (10)Provided Grandee Nasu Shirakawa Golf Club's course in the Dunlop Srixon Fukushima Open (from July 31 to August 3, 2014)
- (11) Announcement of decision to donate HIMEDIC Ward to Kyoto University Hospital (August 6, 2014)

Topics for the year ending March 31, 2015

- (12) Announcement of new establishment of "Tokyo Bayside PET Center (tentative name)", "HIMEDIC Nagoya" and "HIMEDIC Kyoto University Hospital Course" at Kyoto University Hospital HIMEDIC Ward (August 7, 2014)
- (13) Commencement of membership sales for Grand HIMEDIC Club"HIMEDIC NAGOYA" as a comprehensive medical support club (September 24, 2014)
- (14) Started of Membership sales for "XIV Yugawara Rikyu" (Kanagawa) (October 8, 2014)
- (15) Notice of Revision of Forecasts and Revision of Dividend Forecasts (October 15, 2014)

Financial Highlights



(¥ millions)

	_				(+ 1111110115)
	2014/9 (results)	2014/9 (targets)	Difference	2013/9 (results)	Change
Net Sales	59,603	58,600	+1.7%	57,743	+3.2%
Operating Income	9,171	8,100	+13.2%	8,463	+8.4%
Ordinary Income	11,533	8,500	+35.7%	9,661	+19.4%
Net Income	7,521	5,200	+44.6%	5,012	+50.1%

Initial plans for the current fiscal year were announced on May 15, 2014. The earnings forecast was revised on October 15, 2014.

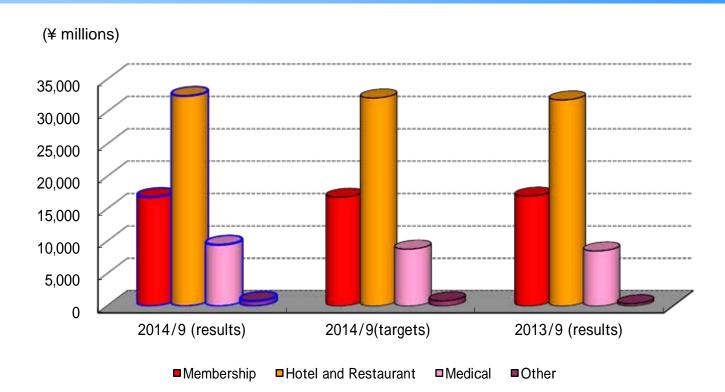
Financial Highlights (Three Months)



	2014/7-9 (results)	2014/7-9 (targets)	Difference	2013/7-9 (results)	Change
Net Sales	32,044	31,700	+1.1%	30,400	+5.4%
Operating Income	6,177	5,900	+4.7%	5,394	+14.5%
Ordinary Income	8,266	6,000	+37.8%	5,437	+52.0%
Net Income	5,603	3,700	+51.4%	3,344	+67.5%

Segment Sales

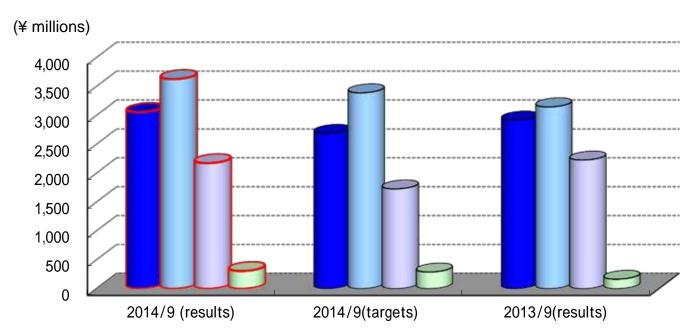




	Membership	Hotel and Restaurant	Medical	Other	Total
2014/9 (results)	16,837	32,476	9,473	817	59,603
2014/9(targets)	16,820	32,150	8,810	820	58,600
Difference	+0.1%	+1.0%	+7.5%	(0.3%)	+1.7%
2013/9 (results)	16,985	31,851	8,525	380	57,743
Change	(0.9%)	+2.0%	+11.1%	+115.0%	+3.2%

Segment Operating Income



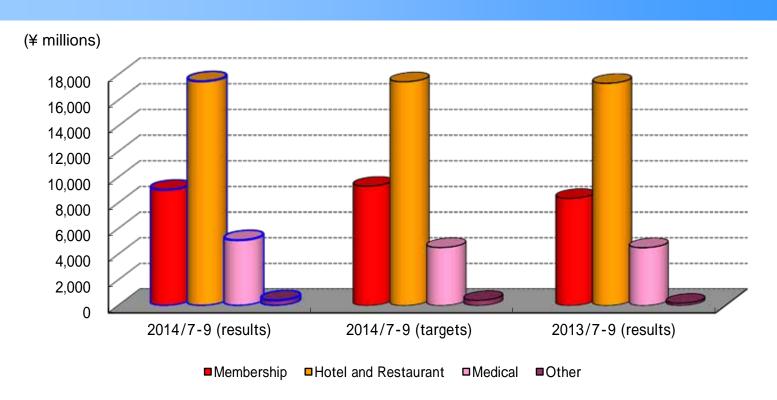


■Membership □Hotel and Restaurant □Medical □Other

					(1 111111101107
	Membership	Hotel and Restaurant	Medical	Other	Total
2014/9 (results)	3,058	3,629	2,174	308	9,171
2014/9(targets)	2,690	3,390	1,730	290	8,100
Difference	+13.7%	+7.1%	+25.7%	+6.3%	+13.2%
2013/9(results)	2,921	3,149	2,227	165	8,463
Change	+4.7%	+15.3%	(2.4%)	+86.5%	+8.4%

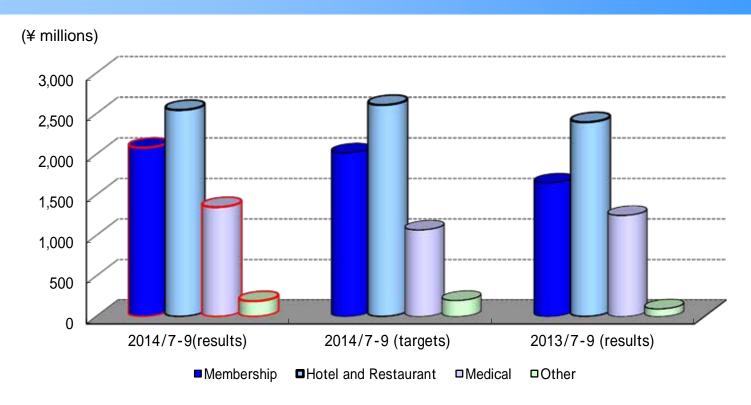
Segment Sales (Three Months)





The state of the s					(+ 11111110110)
	Membership	Hotel and Restaurant	Medical	Other	Total
2014/7-9 (results)	9,032	17,488	5,104	419	32,044
2014/7-9 (targets)	9,310	17,450	4,530	410	31,700
Difference	(3.0%)	+0.2%	+12.7%	+2.4%	+1.1%
2013/7-9 (results)	8,365	17,328	4,517	187	30,400
Change	+8.0%	+0.9%	+13.0%	+123.7%	+5.4%

Segment Operating Income (Three Months) R=16



	Membership	Hotel and Restaurant	Medical	Other	Total
2014/7-9(results)	2,083	2,548	1,352	192	6,177
2014/7-9 (targets)	2,020	2,610	1,070	200	5,900
Difference	+3.1%	(2.4%)	+26.4%	(3.6%)	+4.7%
2013/7-9 (results)	1,650	2,398	1,249	96	5,394
Change	+26.2%	+6.3%	+8.3%	+99.9%	+14.5%

Contract Values of Membership



	-						(¥ billions)
	2014/9 results	2014/9 targets	Difference	2013/9 results	Change	* Progress rate of contract (cumulative)	2015/3 revision targets
XIV Yugawara Rikyu	-	-	-	-	-	-	8.3
XIV Toba Villa	6.2	6.5	(0.3)		+6.2	36.1%	12.1
XIV Karuizawa PASEO	0.5	4.0	(0.4)	1.0	(0.6)	-	4.4
XIV Karuizawa SV MUSEO	0.6	1.2	(0.1)	1.1	(0.5)	-	1.1
XIV Yamanakako SV	1.5	1.4	+0.0	1.9	(0.4)	97.3%	1.8
XIV Arima Rikyu	2.6	0.8	+1.8	2.9	(0.2)	95.9%	3.4
XIV Hakone Rikyu	2.3	1.1	+1.3	0.9	+1.4	-	2.6
Other	5.0	8.0	(3.0)	5.3	(0.3)	-	11.6
All XIV resorts	18.7	19.0	(0.3)	13.1	+5.6	-	40.8
Tokyo Baycourt Club	1.6	0.6	+1.1	3.2	(1.5)	-	2.3
Sun Members FLEX CLUB	0.2	0.1	+0.1	0.1	+0.1	-	0.3
Golf	0.8	1.0	(0.2)	1.1	(0.3)	-	1.3
Cruiser	0.1	-	+0.1	0.1	(0.0)	-	0.1
Membership Segment Total	21.4	20.7	+0.7	17.7	+3.8	-	44.8
HIMEDIC	2.7	1.9	+0.8	2.9	(0.1)	-	4.7
Total	24.2	22.6	+1.5	20.5	+3.6	-	49.5

^{*} Progress rate of the total contract amount

Sales of Membership Segment



						(¥ billions)
	2014/9 results	2014/9 targets	Difference	2013/9 results	Change	2015/3 revision targets
XIV Yugawara Rikyu	-	-	-	-	-	7.9
XIV Toba Villa	5.7	6.1	(0.4)	-	+5.7	11.3
XIV Karuizawa PASEO	0.5	4.0	(0.4)	1.0	(0.6)	4.0
XIV Karuizawa SV MUSEO	0.6	1.2	(0.1)	1.1	(0.5)	1.2
XIV Yamanakako SV	1.3	1.3	(0.1)	1.7	(0.5)	1.7
XIV Arima Rikyu	2.2	0.7	+1.4	2.5	(0.3)	2.9
XIV Hakone Rikyu	2.1	1.0	+1.1	0.8	+1.3	2.3
Other XIV	4.0	6.9	(3.0)	4.5	(0.5)	9.3
XIV resorts Subtotal	16.3	17.3	(1.0)	11.7	+4.6	36.5
Deferred Sales (XIV Yugawara Rikyu)	-	-	-	-	-	•(4.5)
Deferred Sales (XIV Toba Villa)	• (3.3)	• (3.5)	+0.2	-	(3.3)	(6.5)
All XIV resorts	13.0	13.8	(0.8)	11.7	+1.3	25.5
Tokyo Baycourt Club	1.4	0.5	+0.9	2.7	(1.3)	1.9
Sun Members FLEX CLUB	0.1	0.1	+0.0	0.1	+0.1	0.2
Golf	0.3	0.4	(0.1)	0.4	(0.1)	0.5
Cruiser	0.1	-	+0.1	0.1	+0.0	0.1
Subtotal	14.9	14.8	+0.1	15.0	(0.0)	28.2
Other	1.9	2.0	(0.1)	2.0	(0.1)	3.4
Membership Segment Total	16.8	16.8	+0.0	17.0	(0.1)	31.7

Contract Values of Membership (Three Months)



			T		(¥ billions)
	2014/7-9 results	2014/7-9 targets	Difference	2013/7-9 results	Change
XIV Yugawara Rikyu	1	-	-	-	-
XIV Toba Villa	3.5	3.5	+0.0	-	+3.5
XIV Karuizawa PASEO	0.1	0.5	(0.4)	0.6	(0.5)
XIV Karuizawa SV MUSEO	0.0	0.5	(0.4)	0.6	(0.5)
XIV Yamanakako SV	1.0	0.8	+0.2	1.2	(0.2)
XIV Arima Rikyu	1.5	0.4	+1.1	1.6	(0.0)
XIV Hakone Rikyu	1.5	0.5	+0.9	0.6	+0.9
Other	2.8	4.9	(2.1)	2.6	+0.2
All XIV resorts	10.5	10.6	(0.2)	7.1	+3.3
Tokyo Baycourt Club	0.9	0.3	+0.5	1.1	(0.3)
Sun Members FLEX CLUB	0.1	0.1	+0.0	0.1	+0.0
Golf	0.5	0.4	+0.0	0.5	(0.0)
Cruiser	0.0	-	+0.0	0.1	(0.1)
Membership Segment Total	11.9	11.5	+0.5	8.9	+3.0
HIMEDIC	1.6	1.0	+0.6	1.5	+0.1
Total	13.5	12.5	+1.1	10.4	+3.1

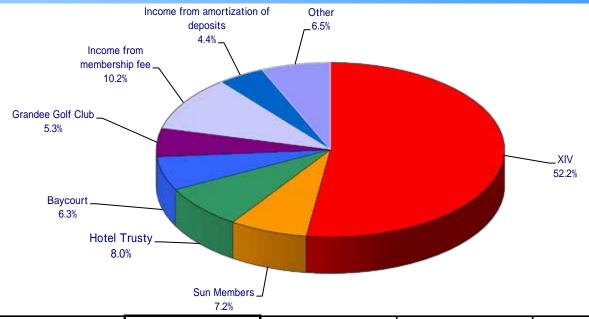
Sales of Membership Segment (Three Months)

R G

				(+ inina +)		
	2014/7-9 results	2014/7-9 targets	Difference	2013/7-9 results	Change	
XIV Yugawara Rikyu	-	-	-	-	-	
XIV Toba Villa	• 3.2	3.3	(0.1)	-	+3.2	
XIV Karuizawa PASEO	0.1	0.5	(0.4)	0.6	(0.5)	
XIV Karuizawa SV MUSEO	0.0	0.5	(0.4)	0.6	(0.5)	
XIV Yamanakako SV	0.9	1.1	(0.2)	1.1	(0.2)	
XIV Arima Rikyu	1.2	0.4	+0.9	1.4	(0.1)	
XIV Hakone Rikyu	1.3	0.5	+0.8	0.5	+0.8	
Other	2.2	3.8	(1.6)	2.1	+0.1	
All XIV resorts	9.0	9.5	(0.6)	6.3	+2.7	
Deferred Sales (XIV Yugawara Rikyu)	-	-	-	ı	-	
Deferred Sales (XIV Toba Villa)	····•(1.8)	•(1.9)	+0.1	-	(1.8)	
All XIV resorts	7.1	7.7	(0.5)	6.3	+0.9	
Tokyo Baycourt Club	0.7	0.3	+0.4	1.0	(0.2)	
Sun Members FLEX CLUB	0.1	0.0	+0.0	0.0	+0.0	
Golf	0.1	0.2	(0.1)	0.2	(0.1)	
Cruiser	0.0	-	+0.0	0.1	(0.1)	
Subtotal	8.1	8.2	(0.1)	7.6	+0.5	
Other	0.9	1.1	(0.2)	0.8	+0.1	
Membership Segment Total	9.0	9.3	(0.3)	8.4	+0.7	

Sales of Hotel and Restaurant Segment





	=.	_		(+ 1111110113)
	2014/9	2014/9	2013/9	2015/3
	results	targets	results	revision targets
XIV	16,955	17,064	16,931	32,221
Sun Members	2,347	2,298	2,173	4,692
Hotel Trusty	2,594	2,484	2,285	5,069
Baycourt	2,030	1,963	1,919	4,241
Grandee Golf Club	1,708	1,694	1,638	2,951
Income from membership fees	3,315	3,278	3,239	6,803
Income from amortization of deposits	1,429	1,429	1,452	3,046
Other	2,095	1,936	2,209	5,893
Total	32,476	32,150	31,851	64,920

revised Oct.15 2014

Operations by category



<HOTEL>

Baycourt

Number of overnight visitors (Thousar									
	2013/9 results	2014/9 results	2014/9 targets	2013/3 results	2014/3 results	2015/3 revision targets			
XIV	999	989	999	1,816	1,816	1,815			
Sun Members	236	250	247	428	475	491			
Hotel Trusty	270	299	295	472	559	586			

Occupancy rates (%)

59

109

124

62

Occupancy rates						(70)
	2013/9 results	2014/9 results	2014/9 targets	2013/3 results	2014/3 results	2015/3 revision targets
XIV	57.9	57.8	57.9	53.3	53.7	53.8
Sun Members	62.4	64.5	63.5	59.3	62.8	64.4
Hotel Trusty	86.3	88.9	88.3	85.7	87.1	88.4
Baycourt	45.0	49.2	45.8	41.4	48.3	50.3

Spending per visitor (¥)

op and grant manner						(-)
	2013/9 results	2014/9 results	2014/9 targets	2013/3 results	2014/3 results	2015/3 revision targets
XIV	16,939	17,141	17,069	17,430	17,586	17,753
Sun Members	9,172	9,355	9,288	9,198	9,457	9,556
Hotel Trusty	8,444	8,656	8,422	8,218	8,514	8,642
Baycourt	32,417	32,283	32,854	34,014	32,854	33,071

< Senior residences and private nurcing homes >

59

(%)

128

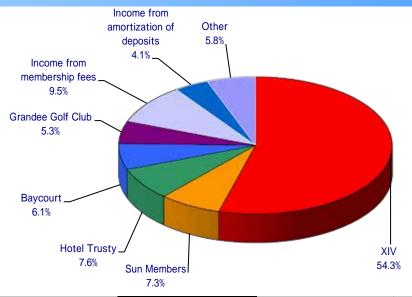
	2013/9 results	2014/9 results	2014/9 targets	2013/3 results	2014/3 results	2015/3 revision targets
Occupancy rates	74.2	76.7	79.6	89.6	76.6	81.8
number of rooms	809	904	902	528	813	907

Trust Grace Mikage: We acquired in May 2013. Consolidation from September 2013.

Trust Garden Todoroki: We opened in April 2014 Yuga Higashiminemachi: We acquired in May 2014 revised Oct.15 2014

Sales of Hotel and Restaurant Segment (Three Months)





	2014/7-9 results	2014/7-9 targets	2013/7-9 results
XIV	9,498	9,607	9,519
Sun Members	1,281	1,278	1,234
Hotel Trusty	1,334	1,291	1,234
Baycourt	1,073	1,048	1,012
Grandee Golf Club	919	896	862
Income from membership fees	1,660	1,640	1,619
Income from amortization of deposits	714	714	726
Other	1,006	972	1,120
Total	17,488	17,450	17,328

Operations by category (Three Months)



< HOTEL >

Number of overnight visitors	 (Thousands)

	0		
	2013/7-9	2014/7-9	2014/7-9
	results	results	targets
XIV	605	596	605
Sun Members	132	135	135
Hotel Trusty	147	155	154
Baycourt	32	34	32

Occupancy rates ____ (%)

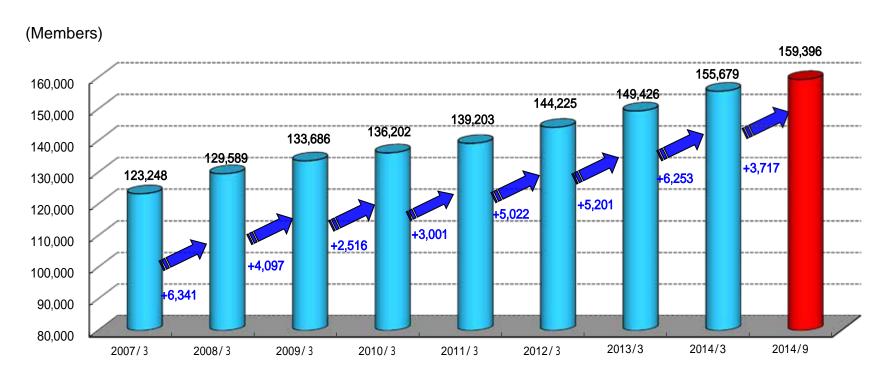
Occupancy rated	·		(70)
	2013/7-9 results	2014/7-9 results	2014/7-9 targets
XIV	67.7	67.3	67.7
Sun Members	65.1	66.2	66.6
Hotel Trusty	86.8	90.5	90.1
Baycourt	48.6	52.4	48.9

Spending per visitor (¥)

	2013/7-9 results	2014/7-9 results	2014/7-9 targets
XIV	15,722	15,910	15,873
Sun Members	9,293	9,425	9,401
Hotel Trusty	8,360	8,589	8,374
Baycourt	31,052	31,032	32,206

Number of Members





(Members

							(IVICITIDO13)
	Baycourt	XIV	Sun Members	Golf	Medical	Cruiser	Total
2014/3	8,424	70,431	36,124	29,712	10,523	465	155,679
2014/9	8,481	72,587	35,917	30,159	11,777	475	159,396
Change 2014/3-2014/9	+57	+2,156	(207)	+447	+1,254	+10	+3,717
Change 2013/3-2013/9	+142	+1,480	(246)	+603	+1,230	(34)	+3,175



The Kahala Hotel & Resort (Hawaii, Oahu)

(We acquired real property in Oct. 14, 2014)

Consolidated Balance Sheets



	1			T		 	(¥ millions)
	2014/3	2014/9	Change		2014/3	2014/9	Change
Total current assets	113,904	169,617	+55,712	Total current liabilities	48,523	79,425	+30,901
Cash and deposits	46,151	80,717	+34,565	Notes and accounts payable-trade	913	924	+10
Notes and accounts receivable-trade	5,979	4,867	(1,112)	Short-term loans payable	7,839	41,795	+33,956
Operating loans	23,305	24,959	+1,654	Current portion of bonds	1,675	600	(1,075)
Short-term investment securities	15,698	29,650	+13,952	Accounts payable-other and accrued expenses	22,299	15,212	(7,087)
Merchandise, raw materials and supplies	1,510	1,568	+57	Advance received	3,354	6,035	+2,681
Real estate for sale	5,845	3,393	(2,451)	Other	12,442	14,858	+2,415
Real estate for sale in process	8,985	15,923	+6,937	Total noncurrent liabilities	170,855	188,436	+17,581
Deferred tax assets	4,033	3,642	(390)	Bonds payable and long-term loans payable	39,993	59,976	+19,983
Other	2,393	4,894	+2,500	Long-term guarantee deposited	103,924	101,014	(2,910)
Total noncurrent assets	186,869	187,998	+1,129	Bonds with subscription rights to shares	15,064	15,057	(7)
Property, plant and equipment, net	119,967	121,490	+1,522	Other	11,872	12,388	+515
Intangible assets	3,104	3,039	(65)	Total liabilities	219,378	267,862	+48,483
Investments and other assets	63,797	63,468	(328)	Net Assetes	81,395	89,753	+8,358
				Shareholders' equity	77,895	84,636	+6,740
				Treasury shares	(4,971)	(4,710)	+261
				Accumulated Other Comprehensive Income	1,465	2,594	+1,128
				Subscription rights to shares	133	97	(35)
				Minority interests	6,872	7,136	+263
Total assets	300,774	357,616	+56,841	Total liabilities and net assets	300,774	357,616	+56,841

Consolidated Cash Flows



		(¥ millions)
	2013/9	2014/9
Net cash provided by (used in) operating activities	7,774	1,319
Net cash provided by (used in) investment activities	(12,222)	(18,554)
Net cash provided by (used in) financing activities	15,267	53,466
Effect of exchange rate changes on cash and cash equivalents	1	2,420
Net increase (decrease) in cash and cash equivalents	10,820	38,651
Cash and cash equivalents at end of period	49,536	90,616

Targets for 2015/3



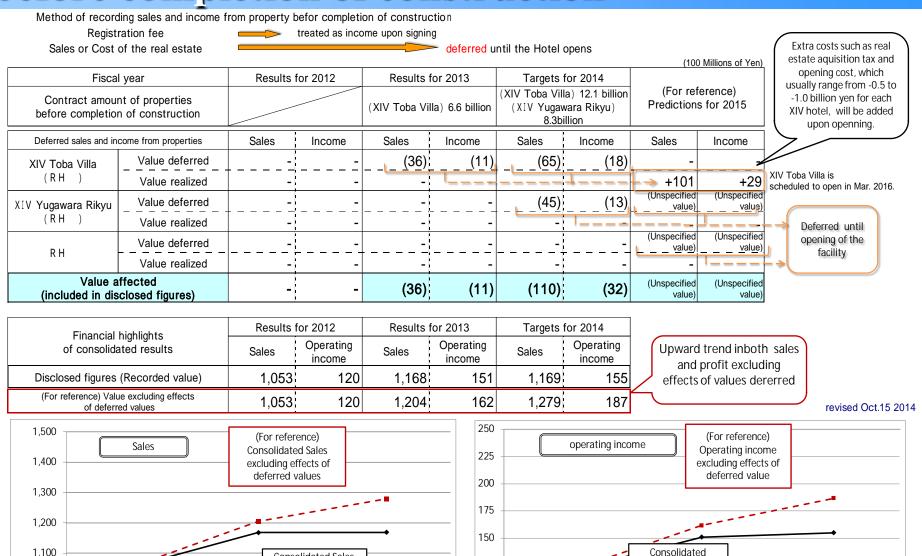
	2014/3 (results)	2015/3 (revision targets)	
	(¥ millions)	(¥ millions)	Change
Net sales	116,824	116,900	+ 0.1%
Operating income	15,190	15,500	+2.0%
(vs. net sales (%))	《13.0%》	《13.3%》	+2.0%
Ordinary income	16,830	18,000	+ 7.0%
(vs. net sales (%))	《14.4%》	《15.4%》	+ 7.0%
Net income	8,733	11,200	+28.2%
(vs. net sales (%))	《7.5%》	《9.6%》	+20.2%

Net income per share (¥)	89.71	114.01
End of 2nd Quarter dividend (¥)	15.00	20.00
Year-End dividend (¥)	16.00	20.00
Annual Cash dividend (¥)	31.00	40.00

A 1-for-2 stock split has been conducted as of January 1, 2014.

^{*}Regarding net income per share and dividend per share, the amount is calculated under the assumption that the said stock split was conducted at the beginning of the fiscal year ended March 31, 2014.

Effects of Deferred Revenue from properties before completion of construction



125

100

Results for 2012

operating income

Results for 2013

Consolidated Sales

Results for 2013

Revision target for 2014

1,000

Results for 2012

Revision target for 2014

Targets for Segment (Net Sales)



<Sales>

(¥ millions)

	(Old Segment) 2014/3 (result)	Impact
Membership	32,171	+4,103
Hotel and Restaurant	57,784	+4,519
Golf	8,623	(8,623)
Medical	17,341	-
Other	904	-
Total	116,824	-

	\checkmark		
	(New Segment) 2014/3(result)	(New Segment) 2015/3 (revision targets)	
Membership	36,274	31,650	(12.7%)
Hotel and Restaurant	62,303	64,810	+4.0%
Medical	17,341	18,770	+8.2%
Other	904	1,670	+84.7%
Total	116,824	116,900	+ 0.1%

revised Oct.15 2014

Along with organizational changes effective from April 1, 2014, segmentation will be changed on and after the fiscal year ending March 31, 2015.

For existing Golf Operations segment, operations of golf course with hotel and operations of golf course restaurant will be moved to HR segment and operations of other golf course and operations of sale of golf course membership will be moved to Membership Operations segment.

Targets for Segment (Operating Income)



<Operating Income>

(¥ millions)

	(Old Segment) 2014/3 (result)	Impact
Membership	5,877	+374
Hotel and Restaurant	4,754	+176
Golf	549	(549)
Medical	3,755	ı
Other	253	I
Total	15,190	-

<u> </u>			
	(New Segment) 2014/3(result)	(New Segment) 2015/3 (revision targets)	
Membership	6,251	5,780	(7.5%)
Hotel and Restaurant	4,930	5,120	+3.8%
Medical	3,755	4,090	+ 8.9%
Other	253	510	+101.3%
Total	15,190	15,500	+2.0%

revised Oct.15 2014

Along with organizational changes effective from April 1, 2014, segmentation will be changed on and after the fiscal year ending March 31, 2015.

For existing Golf Operations segment, operations of golf course with hotel and operations of golf course restaurant will be moved to HR segment and operations of other golf course and operations of sale of golf course membership will be moved to Membership Operations segment.



http://www.resorttrust.co.jp/

(Securities code 4681)