Financial results Presentation For the 6-month Period Ended September 30, 2020



"Yokohama Baycourt Club Hotel & Spa Resort" opened on September 23, 2020

Resorttrust, Inc. (Securities code 4681)



Contents

• Highlights of 2Q FY2020, Segment Results and BS/CF	P. 2-11
 Operation Policies, COVID-19 Countermeasures, Overview of FY2020, Group's Development Schedule and sales inventories 	P. 12-17
 Mid-term Management Plan "Connect 50" 	P. 18-19
• Our group's ESG Outline	P. 20-21
• References	P. 22-30

Financial Highlights 2Q FY2020



(April to September)

(Million yen)

	2020/9 (results)	2019/9 (results)	YoY Difference
Net Sales	86,276	84,197	+2.5%
Operating Income	9,980	8,501	+17.4%
Ordinary Income	11,159	8,750	+27.5%
Net Income	5,696	5,499	+3.6%

<YoY Difference>

- •The declaration of a state of emergency, subsequent closure of facilities, self-restraint from personal consumption due to the spread of COVID-19 largely impacted various businesses including hotel operation, membership sales, and operation of health checkup facilities. In the second quarter, however, real estate profits that had been deferred were realized as YOKOHAMA BAYCOURT CLUB opened, sales activities centered on membership businesses remained resilient even in the midst of the COVID-19 crisis, and occupancy rates at membership hotels got on a recovery track. In addition, there followed support from the "Go to Travel Campaign." As a result, the Company recorded higher sales, higher operating income, higher ordinary income, and higher net income.
- •In light of these circumstances, we have announced [Notice of Revision of the Financial Results Forecast, Payment of a Dividend of Surplus (Interim Dividend), and Revision of the Dividend Forecast in a press release dated today, November 10, 2020.

^{*}Income attributable to owners of parent is labelled as "Net income" in this document.

Segment Sales and Operation Income 2Q FY2020 (April to September)

<Sales> (Million yen) Hotel and Membership Medical Other Total Restaurant 2020/9 (results) 42,036 25,143 18,764 333 86,276 2019/9 (results) 19,532 332 22,164 42,167 84,197 YoY Change 89.7% (40.4%)(3.9%)+0.1%+2.5%

<Operating Income>

(Million yen)

	Membership	Hotel and Restaurant	Medical	Other	Overhead expenses	Total
2020/9 (results)	14,390	(3,181)	2,515	254	(3,998)	9,980
2019/9 (results)	8,147	1,478	3,040	255	(4,420)	8,501
YoY Change	+76.6%	(4,659)	(17.3%)	(0.4%)	+421	+17.4%

"YoY Change" is the difference in the amount.

<Reference: EBITDA >

(Million yen)

Treference: EBITE						()
	Membership	Hotel and Restaurant	Medical	Other	Overhead expenses	Total
2020/9 (results)	14,412	(761)	3,345	415	(3,053)	14,359
2019/9 (results)	8,171	4,515	3,840	422	(3,423)	13,527
YoY Change	+76.4%	(5,276)	(12.9%)	(1.7%)	+370	+6.2%

^{*}Segment operating income before depreciation (=EBITDA) is calculated as the sum of operating income, depreciation and Amortization of goodwill.

"YoY Change" is the difference in the amount.

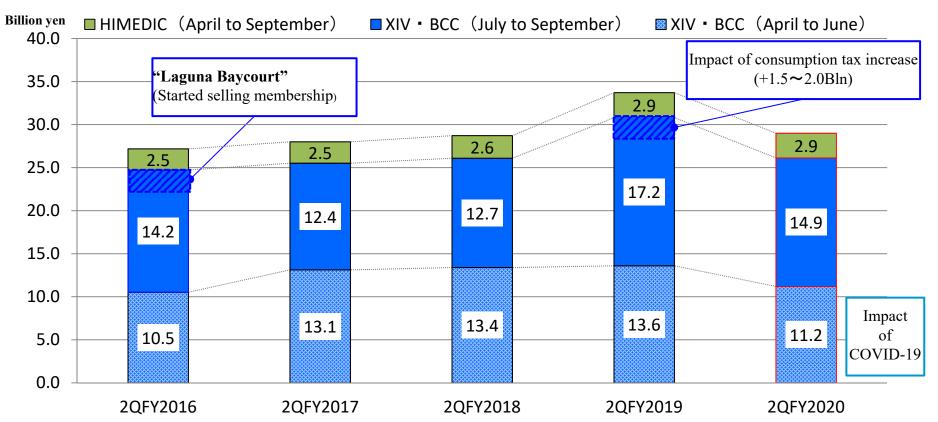
Progress of contract values for six months



•Contract values of hotel memberships declined during the period of April-June from the previous year due to partially reduced sales activities following the declaration of a state of emergency.

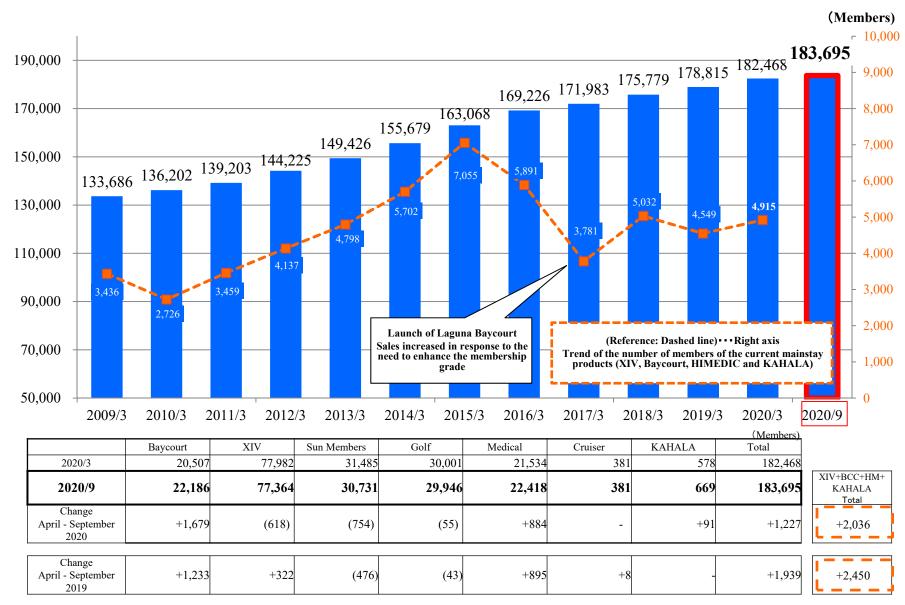
During the period of July-September, however, they maintained about the same level as the previous year if the impact of the consumption tax hike in the previous year (approx. 1.5 to 2.0 billion yen) was factored in.

•Contract values of HIMEDIC memberships were solid throughout the first half, maintaining almost the same level as the previous year, which saw a record high for the full year.



Number of Members

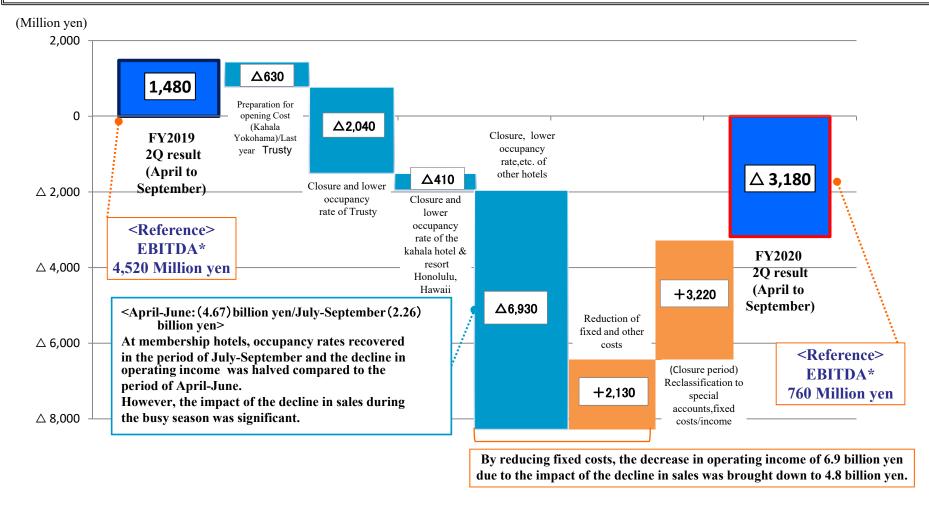




^{*}For cases in which members are in possession of multiple memberships, each of the memberships is counted as one member

Hotel and Restaurant Segment's Operating Income for 2Q FY2020 (compared with the same period of the previous FY)

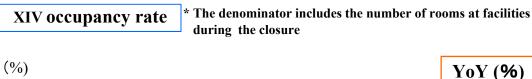
• In FY2020, operating income sharply declined due to the spread of COVID-19. Owing to the closure of facilities from the Golden Week to May/June (many reopened in June), applicable fixed costs (and income during the corresponding period: annual fees and income from amortization of deposits) were recorded under extraordinary losses/income. In addition, expenses centering on fixed costs were reduced.

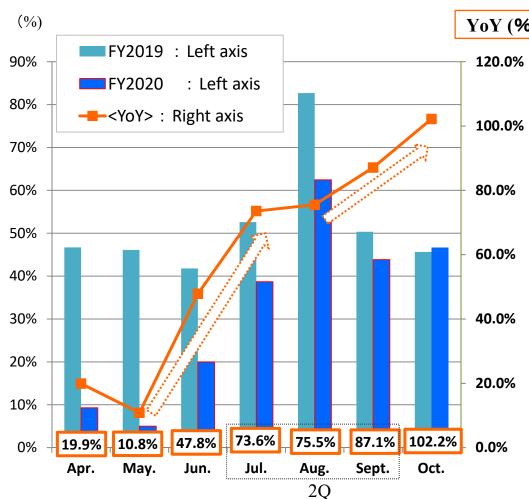


^{*}Segment operating income before depreciation (=EBITDA) is calculated as the sum of operating income, depreciation and Amortization of goodwill.

Trends in Hotel occupancy rate by months 1

Monthly occupancy rates of XIV, Baycourt, Trusty brands were compared. As the number of rooms during the closure period is included in the denominator, the occupancy rates saw the biggest drop in May when there were many days of business suspension (80 to 90% lower than the previous year). Subsequently, the usage by membership holders mostly recovered in July and August, and since September, in particular, the recovery pace accelerated with the support of the "Go to Travel Campaign." As the return of business and inbound customers to Trusty is less likely for the time being, efforts have been strengthened to improve profitability.



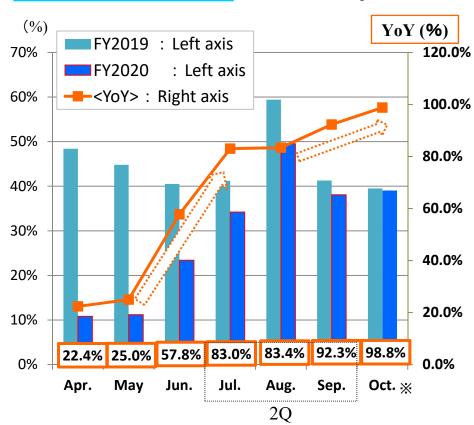


- The occupancy rate largely fell as most facilities were forced to shut operations after a state of emergency was declared in April.
- •Many facilities resumed operations in June, and in July, the occupancy rate returned to a level of about 30% lower than the previous year owing primarily to usage by owners.
- •As the infections began to spread again in mid-July, the recovery pace decelerated temporarily in August. Since September, however, the occupancy rate was supported by the full-scale sales of the "Go to Travel Campaign" plans, and in October it exceeded the previous year.
- (The figure for October of the previous year includes the impact of the typhoon.)

Trends in Hotel occupancy rate by months 2

Baycourt occupancy rate

The denominator includes the number of rooms at facilities during the closure.

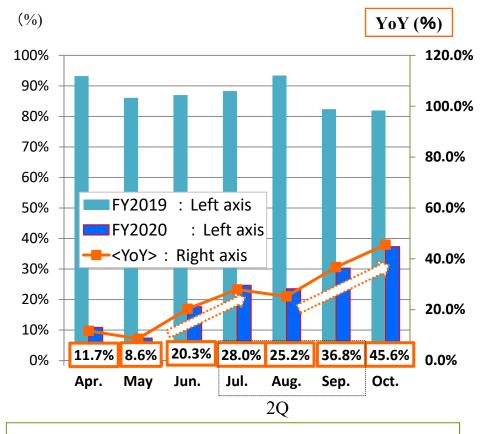


•Like XIV, the occupancy rate largely fell after a state of emergency was declared in April. Subsequently, it returned to about 80% of the previous year in July and was about the same as the previous year in October.

(Including YOKOHAMA BAYCOURT CLUB from September 23 onward. Number of occupied rooms in October increased 23% year on year.)

Hotel Trusty occupancy rate

* The denominator includes the number of rooms at facilities during the closure.



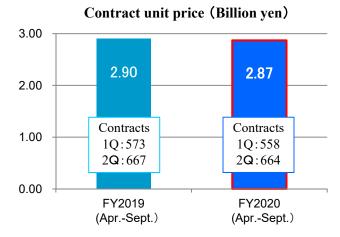
•The recovery pace was moderate, but the occupancy rate rose gradually, with the exception of August, when the infections spread again. While tourism demand is becoming somewhat active at the moment, business demand is sluggish, and new efforts have been rolled out such as long-term stay plans.

Progress of Medical business



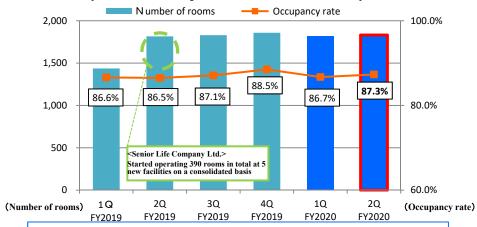
•Sales of HIMEDIC memberships remained favorable in 1Q FY2020. Non-membership health check-ups were affected by the closure of clinics due to the COVID-19 spread, but are recovering currently. Member privilege programs were rolled out for new occupants at facilities for the elderly.

♦ HIMEDIC sales <YoY>



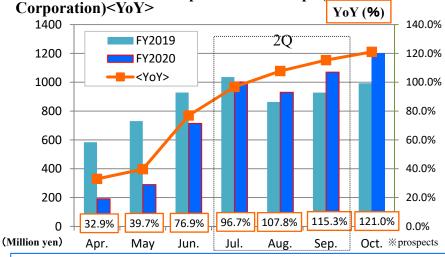
Needs were strong even during the COVID-19 crisis, maintaining the previous year's level of membership sales.

◆ Ouarterly trends of occupied rooms in Senior Lifestyle Business



The occupancy rate dropped during the period of April-June as the COVID-19 crisis made admission of new occupants and room renovations difficult. During the period of July-September, however, it trended slightly higher.

♦ Result of non-membership health check-ups (Shinkokai Medical



Income declined due to the facility closure during 1Q. In 2Q, however, since August, it returned to the level higher than the previous year.

 Launch of Nihonbashi Muromachi Mitsui Tower Midtown Clinic in May, 2020

Location: 7th floor, Nihonbashi Muromachi Mitsui Tower, 3-2-1 Nihonbashi Muromachi, Chuoku, Tokyo

<Medical Service corporate business> Each department of Nihonbashi Muromachi Mitsui Tower Midtown Clinic, which conducts health check-ups for corporate clients and general outpatient treatments for internal medicine, gradually started providing services from May 2020, while implementing thorough measures to prevent COVID-19. HM medical examination launched on the same floor in June.



HIMEDIC Private Room O

Consolidated Balance Sheets



					Million yen)		
	2020/3	2020/9	Change		2020/3	2020/9	Change
Total current assets	125,296	133,906	+8,610	Total current liabilities	67,192	66,929	(263)
Cash and deposits	21,164	26,729	+5,565	Notes and accounts payable-trade	1,117	1,053	(64)
Notes and accounts receivable-trade	8,233	9,744	+1,510	Short-term loans payable	8,107	25,907	+17,799
Operating loans	53,549	54,076	+527	Current portion of bonds	150	150	-
Short-term investment securities	499	9,498	+8,999	Accounts payable-other and accrued expenses	15,632	16,922	1,289
Merchandise, raw materials and supplies	2,182	2,088	(93)	Advance received	22,028	2,730	(19,298)
Real estate for sale	22,077	22,554	+476	Other	20,155	20,165	+10
Real estate for sale in process	12,357	3,518	(8,839)	Total noncurrent liabilities	200,649	214,867	+14,218
Other	5,231	5,695	+464	Bonds payable and long-term loans payable	31,316	46,858	+15,542
Total noncurrent assets	275,537	285,260	+9,722 Long-term guarantee deposited		101,768	100,530	(1,238)
Property, plant and equipment, net	193,748	201,353	+7,605	Bonds with subscription rights to shares	29,770	29,749	(21)
Intangible assets	10,580	9,910	(670)	Other	37,793	37,728	(64)
Investments and other assets	71,208	73,996	+2,787	+2,787 Total liabilities		281,796	+13,954
				Net Assets	132,991	137,369	+4,378
				Shareholders' equity	129,652	133,440	+3,788
				Treasury shares	(1,802)	(1,795)	+7
				Accumulated Other Comprehensive Income	(50)	613	+664
				Subscription rights to shares	313	313	-
				Non-controlling interests	4,878	4,797	(81)
Total assets	400,833	419,166	+18,332	Total liabilities and net assets	400,833	419,166	+18,332

Consolidated Cash Flows 2Q FY2020



(April to September)

(Million yen)

	2019/9	2020/9
Cash flows from operating activities	(1,302)	(4,640)
Cash flows from investing activities	(12,785)	(22,764)
Cash flows from financing activities	10,311	32,999
Effect of exchange rate changes on cash and cash equivalents	(0)	(7)
Net increase (decrease) in cash and cash equivalents	(3,776)	5,586
Cash and cash equivalents at end of period	20,118	26,963

Initiatives and COVID-19 Countermeasures by Segment



FY2019 (second year of "Connect 50")

FY2020 (COVID-19 Countermeasures)

Hotel and Restaurant

Medical

Head Office

Membership sales of THE KAHALA HOTEL & RESORT started on February 25. Contract value amounted to 1.9 billion yen.

<Initiatives to enhance occupancy rate> → There remains urgent need to strengthen measures to further improve occupancy rates.

<Increase of contract value> +10% YoY in contract value (hotels)

•Consideration of new products for existing buildings: "Version 20" launched

Point app: 210,000 subscribers

Revision of prices of Laguna Baycourt Club

•Online reservation: +4 percentage points YoY (16%→20%)

+10% YoY in productivity per hour by digitalization, etc.

- •Enhancement of owner benefits to enhance customer satisfaction: +0.11 percentage points
- •Promotion of large corporate customers' utilization: +8% YoY (cumulative total in February excluding COVID-19 impact)

< Workstyle reform and improvement of profitability>

- ► Enhancement of productivity: Annual reduction of 80 hours per shift (2,045H→1,965H)
- ·Increase in fixed income

<Launch of the HOTEL TRUSTY Premier brand>

(Nihonbashi in September, Kumamoto in October)

< Expansion of HIMEDIC membership sales > +8% YoY in contract value

- Membership sales of a new base in the Nihonbashi area in the second half: October 16 onward, 501 memberships
- •Introduction of the HIMEDIC app, enrichment of service: app introduced
- ►Sales by inbound businesses → To be reviewed continuously in view of the COVID-19 impact

Senior Lifestyle Business: Increase of the number of facilities and enhancement of the occupancy rate>

- Smooth operation of facilities opened/acquired: +6 facilities, +390 rooms
- Initiatives to increase the occupancy rate → Increased number of sales personnel, strengthened approach to the members of the Group's facilities/services
- Development of new facilities → To be reviewed continuously in view of COVID-19 impact

<BNCT Business>

Delivery of research equipment and start of clinical trial in November: good progress

<Promotion of digitation and workstyle reform>

- Increase in the number of holidays per year (from 110 days to 120 days)
- ►Thorough utilization of IT: +160% YoY in the use of digital marketing (FY2018 = 0.6 billion→FY2019 = 1.6 billion)
- •Review of the costs of head office's indirect operations: Decrease in head office costs (To be reduced continuously)

- Temperature check and thorough implementation of other infection prevention measures during sales activities
- Securing of productivity of flexible workstyles including telework and partial leave
- Marketing according to the economic situation by industry sector amid the **COVID-19 crisis**

<Infection prevention measures and social distancing measures>

- *Health check by questionnaire upon arrival, "non-stop check-in/out"
- •Use of V BLOCK Air, an airborne virus prevention product that contains ostrich antibodies
- No provision of buffet-style dining, provision of room services for dinner/breakfast
- •Thorough temperature check of employees, disinfection of public spaces, etc., every three hours

<Cost reduction/operational measures>

- Cost reduction centering on fixed costs (approx. 5.0 billion yen)
- Partial consolidation of facilities (See the next page), consideration of home delivery services, etc.

<Infection prevention measures and social distancing measures>

- Securing of goods for infection control (disinfectants, goggles, protective gear, etc.)
- -Midtown Clinic: Cooperation with the Group's hotels and other facilities, instructions on measures to be taken and strengthening of sanitation management
- Health check-ups/examinations: Adjustment of operation according to the situation
- Facilities for the elderly: Thorough disinfection, restrictions on visitors, access to facilities, and going out

<Enrichment of services for the Group's customers>

- •Telemedicine from the first consultation (executed from April 24 to May 7)
- *Previously available only for return patients
- ·Consultation on infection countermeasures via email, information dissemination to RTTG Point Club members

·Consideration of whether to apply for special loans (bank borrowings) to secure stable liquidity

- A commitment line of 80.0 billion yen has already been set up. *Including 30.0 billion yen for earthquake recovery and acquisition
- Reduction of various expenses including partial return of executive compensation (Apr.-Jun.) and reduction (Jul. onward)
- Payment of the salary to employees as compensation during closure (Compensate for the amount added to the minimum amount set by the government.)
- · Performs PCR tests and antibody tests for employees.

Closure/Operation of Facilities in Relation to COVID-19 R 15



◆Schedule for operation/closure of principal facilities of first half FY2020

···Operation

···Closed

- *The schedule is subject to change. For the latest situations and detailed information, please refer to "Topics" on the Resorttrust official website.
- *We are striving to enhance sanitation at our facilities in operation for the safety of our guests and employees. (Reference: Resorttrust's infection prevention measures https://rt-clubnet.jp/hotels/sp/measures/)

8 facilities (total 1,493 rooms): Baycourt × 3, Rikyu × 4, Rokko SV 18 facilities (total 536 rooms): Hatsushima, Izu, Awajishima 2 facilities (total 2,270 rooms): Other XIV 2 facilities (total; 210 rooms): Shirakawa, Kagoshima *Operation of accommodation only. Food and beverage section closed. *The closure start date in April varies depending on facilities. Resorpia Atami closed on April 25 and is scheduled to remain closed until May 31. *HOTEL TRUSTY Nagover closed from 10/1. 7 facilities (total; 238 rooms): Other Trusty *Operation of accommodation only. Food and beverage section closed. *The closure start date in April varies depending on facilities. *The closure start date in April varies depending on facilities. *The closure start date in April varies depending on facilities. *The closure start date in April varies depending on facilities. *The closure start date in April varies depending on facilities. *The closure start date in April varies depending on facilities. *The closure start date in April varies depending on facilities. *Operation of accommodation only. Food and beverage section closed. *HOTEL TRUSTY Nagover closed from 10/1. *Operation of accommodation only. Food and beverage section closed. *Operating centered on local use. *Operating centered on local use. *Operating centered on local use. *The closure start date and the operation resumption date vary depending on facilities. *The closure start date and the operation resumption date vary depending on facilities.		4月	5月	6月	7月~
Other XIV *XIV Hamanako was closed from April 29 to May 10 2 facilities (total; 210 rooms): Shirakawa, Kagoshima *Operation of accommodation only. Food and beverage section closed. 8 facilities (total 736 rooms): Other SUN members *The closure start date in April varies depending on facilities. Resorpia Atami closed on April 25 and is scheduled to remain closed until May 31. *The closure start date in April varies depending on facilities. Tokyo Bayside, Nagoya, Osaka Abeno *The closure start date in April varies depending on facilities. *The closure start date in April varies depending on facilities. *The closure start date in April varies depending on facilities. *HOTEL TRUSTY Nagoy closed from 10/1. *The closure start date in April varies depending on facilities. *The closure start date in April varies depending on facilities. *HOTEL TRUSTY Nagoy closed from 10/1. *The closure start date in April varies depending on facilities. *The closure start date in April varies depending on facilities. *HOTEL TRUSTY Nagoy closed from 10/1. *As the hotel is located overseas, its performance will be reflected in consolidate result of operations three months later *Operating centered on local use.	VIX				
Other XIV *XIV Hamanako was closed from April 29 to May 10 2 facilities (total; 210 rooms): Shirakawa, Kagoshima *Operation of accommodation only. Food and beverage section closed. 8 facilities (total 736 rooms): Other SUN members *The closure start date in April varies depending on facilities. Resorpia Atami closed on April 25 and is scheduled to remain closed until May 31. *The closure start date in April varies depending on facilities. Tokyo Bayside, Nagoya, Osaka Abeno *The closure start date in April varies depending on facilities. *HOTEL TRUSTY Nagoy closed from 10/1. *Operation of accommodation only. Food and beverage section closed. *Operation of accommodation only. Food and beverage section closed. *Operating centered on local use.	/-Bayco				
Shirakawa, Kagoshima *Operation of accommodation only. Food and beverage section closed. 8 facilities (total 736 rooms): Other SUN members *The closure start date in April varies depending on facilities. Resorpia Atami closed on April 25 and is scheduled to remain closed until May 31. *The closure start date in April varies depending on facilities. *The closure start date in April varies depending on facilities. *The closure start date in April varies depending on facilities. *The closure start date in April varies depending on facilities. *The closure start date in April varies depending on facilities. *The closure start date in April varies depending on facilities. *The closure start date in April varies depending on facilities. *The closure start date in April varies depending on facilities. *HOTEL TRUSTY Nagova closed from 10/1. *Operation of accommodation only. Food and beverage section closed. *As the hotel is located overseas, its performance will be reflected in consolidate result of operations three months later *Operating centered on local use.	urt	Other XIV *X			
3 facilities (total 652 rooms): Tokyo Bayside, Nagoya, Osaka Abeno Tokyo Bayside, Nago	Sun M	Shirakawa Kagoshima	tion of accommodation only. Food and beverage s	ection closed.	
3 facilities (total 652 rooms): Tokyo Bayside, Nagoya, Osaka Abeno Tokyo Bayside, Nago	embers	Other SUN members *The c			keeping closed (1
*Operation of accommodation only. Food and beverage section closed. I facility (total; 338 rooms): Hawaii *As the hotel is located overseas, its performance will be reflected in consolidate result of operations three months later *Operating centered on local use.	Tru	Tales Descite Manage Onto Alama		*Н	OTEL TRUSTY Nagoya
7 course all: *HIMEDIC Tokyo	ısty	Od T	tion of accommodation only. Food and beverage s	ection closed.	
7 course all: HIMEDIC * HIMEDIC Tokyo University Hospital business as usual * The closure start date and the operation resumption date vary depending on facilities.	KAHALA	Hawaii *As the hotel is loo		* Operating centered on local use.	
	Me	HIMEDIC	niversity Hospital *The closure start date and the operation	on resumption date vary depending or	n facilities.
17 facilities all: Health check-ups · clinic *some facilities business as usual *The closure start date and the operation resumption date vary depending on facilities. *Not including unopened facilities as of May,1.	Medical	Health check-ups clinic *some facilities business	*The closure start date and the operation	on resumption date vary depending or	n facilities.

Business Forecast for FY2020



◆Released "Revision of financial results forecast and the Divident Forecast" on Nov.10th 2020.

<Consolidated Targets>

(Million yen)

	FY2019 results	FY2020 revision targets	Change
Net sales	159,145	16,500	+5,854
Operating income	11,652	11,000	(652)
Ordinary income	12,476	13,000	+523
Net income	7,135	6,200	(935)
Net income per share (yen)	66.65	57.91	(8.74)
Annual Cash dividend (yen)	40.00	25.00	(15.00)

<Operating Income by Segment (before allocation)>

(Million yen)

		FY2019 results	FY2020 revision targets	Change
NG 1 1'	Sales	38,948	63,200	+24,251
Membership	Operating income	13,559	20,200	+6,640
Hotel and	Sales	80,659	62,400	(18,259)
Restaurant	Operating income	92	(6,600)	(6,692)
Medical	Sales	38,867	38,700	(167)
Medical	Operating income	5,829	5,100	(729)
Other	Sales	670	700	+29
Other	Operating income	663	600	(63)
head office costs	Operating income	(8,491)	(8,300)	+191
Total	Sales	159,145	165,000	+5,854
1 otai	Operating income	11,652	11,000	(652)

<Net Sales / Operating Income >

• Realization of revenue deferred in the previous year (realization of the deferred revenue recorded upon opening of facilities, excluding revenue deferred during the year)

FY2019: None

FY2020: Net sales of 20.1 billion yen and operating income of 7.1 billion yen for Yokohama Baycourt Club

• Differences from start-up costs associated with the opening FY2019: HOTEL TRUSTY, etc.,

FY2020: Yokohama Baycourt Club/KAHALA

- •Increase in depreciation cost

 <u>Yokohama Baycourt Club/KAHALA</u> (following the opening), systems investment, etc.
- Increase in membership fees

 <u>Yokohama Baycourt Club (following the opening), increased membership</u>
 of HM and XIV
- Decrease in revenue from BNCT equipment FY2019: Net sales of 1.4 billion yen. Operating income of 0.2 billion yen. FY2020: None
- Fixed costs and other expenses incurred during the closure of the facilities will be recorded as extraordinary losses.

FY2020: 3.5 billion yen

(facility fixed costs/fixed income including annual fees)

- ◆ Projections of the impact of COVID-19
- Assumptions of each indicator (YoY)

	1Q results	2Q results
Contract values of hotel memberships	about 20% fall	about 10% fall
Contract values of HM memberships	same the previo	
Number of occupied rooms of XIV/BCC	about 70% fall	about 20% fall
Number of occupied rooms of Trusty	about 90% fall	about 70% fall
ncome for Medical Service Corporation Busine	about 30% fall	same as the previous
Overseas Hotel (Hawaii)	same as the previous year	about 90% fall

Expected
second half
about 5% fall
about same as
the previous
about 50% fall
about same as
the previous
about 80% fall

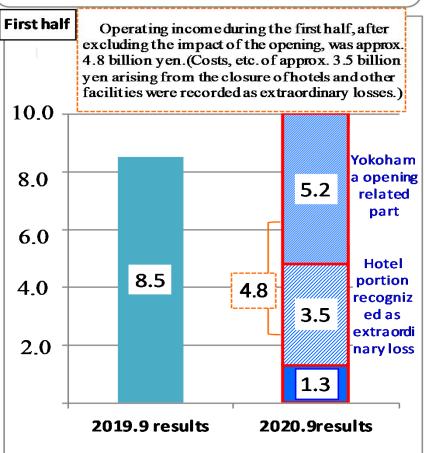
- *Hotel occupancy rate for 4Q factors in the COVID-19 impact of the previous year
- •In addition, fixed cost reduction and curtailment of variable costs are assumed
- •Unrespects that national emergency measures will be taken again.

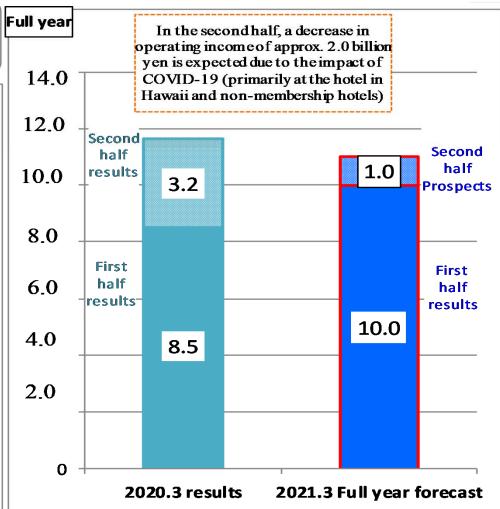


Progress of operating income (First half-last half-year)

Status of Consolidated Operating In come(billion)

Recognized 5.2 billion yen for the profits that had been deferred in previous fiscal years and were realized upon the opening of YOKOHAMA BAYCOURT CLUB, less value realized and costs associated with the opening

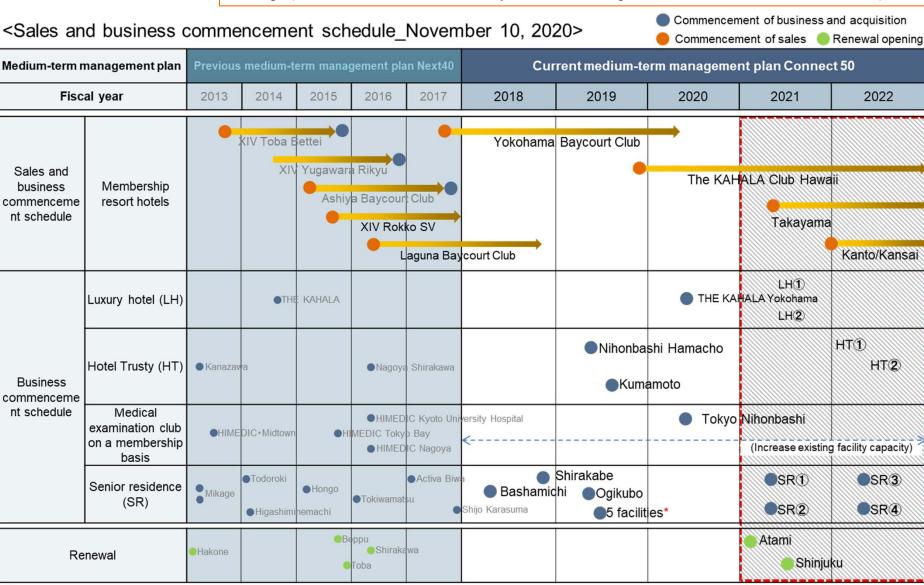




Group's Development Schedule



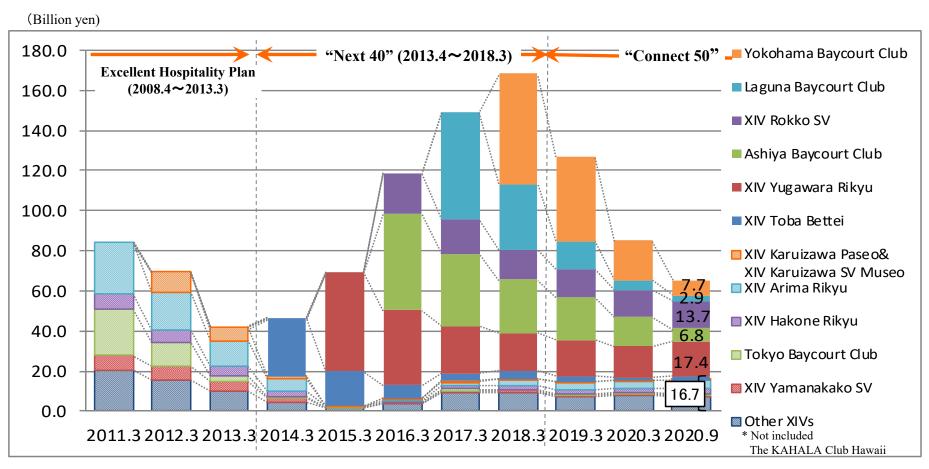
Within the red frame are assumptions at the time of formulation of the medium-term management plan and they are subject to change. (Schedule to be reviewed continuously in view of the change in the market environment and other factors)



Private Nursing Home "Felio Tamagawa" "Felio Seijyo" "Felio Tenjin" "Felio Momochi" & "Resius Momochi"

Trend of sales inventories (contract value basis) R 10

- During the period of the before the last medium-term management plan (April 2008 to March 2013) when the Group postponed development in view of the collapse of Lehman Brothers and the impact of the earthquake, inventories shrank.
- During the period of the previous medium-term management plan (April 2013 to March 2018), inventories temporarily increased to over 160 billion yen as the Group accelerated development and sales in response to the accumulated demand.
- Two years have passed since the launch of the current medium-term management plan "Connect 50." The Group has sales inventories amounting to 65.2billion yen as of September 30, 2021, which are sufficient for roughly one and a half years.



^{*}Acquired development site: Kinugawa, Chiba(Suzumejima Hota), Karuizawa, Hakonegora, Atamiizusan, Hamanako, Takashima, Takayama. (September, 2021)



Quantitative plan (consolidated) Medium-term Management Plan "Connect 50"

(Billions of yen)	FY2017 (Final year of Next40)	FY2022 (Final year of Connect 50)
Net sales	165.4	210.0
Operating income	17.7	24.0
Ordinary income	19.4	24.0
Net income attributable to owners of parent	11.8	16.0

<As of August 2020>
We are considering rolling the current medium-term management plan in FY2020, taking into account the impact of the Accounting Standard for Revenue Recognition whose application will start in FY2021 and changes in the external environment.

F	FY2022 projected	Membership operations: Maintain earnings despite a decrease in the amount of deferred revenue and earnings realized at the time of facility opening	Medical operations: Achieve segment operating income of ¥10 billion
s	egment overview	Hotel and restaurant operations: Achieve net sales of ¥100 billion and target operating income to net sales of 8%	Head office expenses: Target around 4-5% of consolidated net sales

Continue to generate profits
with an ROE target of 10%

Active returns to
shareholders

Provide stable returns to shareholders
with a payout ratio target of 40%

Retained earnings as
a source of growth

Allocate to growth investments
including flexible M&As

Initiatives to strengthen and entrench the Group brand

"RTTG Point Club" was launched in April 2019 as part of initiatives to <u>strengthen and entrench the Group brand</u> under the Medium-term Management Plan "Connect 50".

In addition to this measure, we will enhance the points of contact with customers to take initiatives with an aim to become a distinguished corporate group with its unique Group brand by fostering close membership ties that last for a lifetime, going beyond creation of value across individual businesses and product brands.

<Utilization of functions to create synergy>

- ➤Push notifications → Announce the Group's various plans, campaign information, etc. Disseminate information to stimulate use of the Group's products and services in real time.
- Dissemination of information on the Group → Distribute information on enrichment of the Group's various products and services, etc. to enhance membership holders' recognition. In April, the launch of the clinics' telemedicine services for the Group's membership holders was announced.

|ポイント獲得/利用対象 エクシブ・サンメンバーズ ベイコート倶楽部 ホテルトラスティ ポイント対象の ゾートトラストグルーフ 施設•商品(一例) ・ヘアアクセサリー Approximately 246,000 total point club members including the general public as of the end of 2020.9.

(Of these, membership holders increased to approximately 63,000.)

Progress of RTTG Point Club



Our group's ESG Outline 1



Resorttrust Group Management Philosophy

Hospitality Charter [Code of Conduct]

medium-term management plan "Connect 50"

Materiality for the Group's business (risks and opportunities)

- Demand for stay and accommodation facilities for affluent people and general consumers (Japan & overseas)
- Tourism-oriented nation, regional revitalization, labor shortages, promotion of diversity
- Enrichment of high-quality and safe services and facilities for seniors
- Rising needs for health maintenance and preventative medical care through early detection
- R&D for highly advanced medical treatment and development of the aging care business.



Resolution of social issues Sustainable enhancement of corporate value

< Categorization based on ESG issues >

	Materiality for the Group's business (risks and opportunities)	Specific initiatives (examples)
Е	Harmony with the natural environment, conservation of the ecosystem Reduction of environmental impacts during development, energy saving, resource saving, promotion of recycling, prevention of contamination The beauty of nature is the most charming and irreplaceable asset for the resort business.> Relevant policies: Environmental Policy (established in 2005)	Shift to LED, mega-solar, eco-stay Use of eco-cars Origami Action (biodiversity) Use of coffee beans certified by Rainforest Alliance Tree-planting during development, green campaign, etc.
S	 Response to labor shortages by enhancing productivity, such as through promotion of digitization Active participation of women in the hospitality industry to promote leisure, health and beauty "Diversity" of human resources to respond to rapid change in society The Group's businesses share "hospitality" as a key concept and a source of strength.> 	Enhancement of employment of persons with disabilities (received various awards) Revision and reduction of working hours, increase of the number of holidays
	Medium-term target: Male employees taking childcare leave: 50%(March, 2024), ratio of female managers: 25%(April, 2025), number of holidays per year (hotel employees): 105 days→120 days (working hours: 2,085H→1,920H)	Establishment of the Diversity Promotion Office, promotion of activities Declaration of "Health and Productivity Enterprise," White 500 Kurumin certification obtained, enrichment of various internal plans Promotion of workstyle reform by promoting systematization.
	 Contribution to regional vitalization and revitalization, enrichment of facilities corresponding to inbound demand Joint research and technological innovation with medical institutions: To "create a society where cancer claims no precious lives" Enrichment of nursing care facilities and services to create safe and affluent lifestyles Through provision of a wide range of leisure, health, and medical services to society, help customers discover and celebrate the very finest that life has to offer> 	 Local recruitment (creation of employment in regions) Local production for local consumption, dietary education and regional activities Planning and participation in experiences in nature Securing of safety and quality of facilities and products Enhancement of facilities for health check-ups, enrichment of medical and nursing care facilities Development of equipment for Boron Neutron Capture Therapy
	During the period covered by the current medium-term management plan: Development of hotels based on requests from and cooperation with local governments, such as the cities of Ashiya, Kumamoto, and Yokohama Double the profit by expanding the Medical Business (senior lifestyle facilities: approx. 1,500 rooms→3,000 rooms)	(BNCT) → Start of clinical trial in November 2019
G	 Strong relationships of trust with stakeholders, management of various risks Securing management transparency (enhancement of the ratio of outside directors, promotion of diversity) Averting the risk of "galapagosization" of corporate management because of the distinctive nature of the Group's business Losing trust is the greatest risk.> 	Structure: Company with Audit and Supervisory Committee Voluntary committees: 2 (Remuneration Advisory Committee, Appointment Advisory Committee) Ratio of outside directors: 35.3%, ratio of female directors: 11.8% Establishment of the Risk Management Committee, enrichment of the structure

Our group's ESG Outline 2



External evaluation associated with ESG>

42 1100111W1 0 / W1WW101011 W5	VERTON IN CONTROL ASSOCIATION OF THE ENGINEER				
2020 Sompo Sustainability Index	Selected as a constituent of the SOMPO Sustainability Index for FY2020 list for the second consecutive year (Sompo Japan Nipponkoa Asset Management)	June. 2020			
Selected as a constituent of the N	ISCI-japan-empowering-women-index(WIN)	June. 2020			
2020 健康経営優良法人 Health and productivity	Certified as one of the enterprises in the "Health and Productivity Enterprises 2020 list for the fourth consecutive year (Ministry of Economy, Trade and Industry, Nippon Kenko Kaigi)	February. 2020			
	Received "Ikumen Ikuboss Award" as part of the Aichi Prefecture Family Friendly Company Commendations for FY2018 (Aichi Prefecture)	February. 2020			
Reception of Encouragement Award (President of Japan Organization for Employment of the Elderly, Persons with Disabilities and Job Seekers Award) for "Fiscal Year 2019 Good Example of Workplace Improvement for Employment of Persons with Disabilities" (Sponsor: Japan Organization for Employment of the Elderly, Persons with Disabilities and Job Seekers (independent administrative organization); Benefactor: Ministry of Health, Labour and Welfare)					
あいち女性感きカンバニー	Selected as an excellent company from among the "Aichi Shining Women Companies" for FY2019 (Aichi Prefecture)	October. 2019			
Smart Meal	The Company's 24 employee cafeterias received the highest recognition (three stars) under the Healthy Meal and Dietary Environment Consortium Smart Meal certification system.	October. 2019			



Obtained the Next-generation Certification Mark
known as "Kurumin certification" for the second time
in 2019 (Ministry of Health, Labour and Welfare)
*Obtained Kurumin certification for the first time in
2016.

January. 2019

Received the Excellent Company Award for Employment of Persons with Disabilities under Tokyo Metropolis' program for commendation of excellent companies for employment of persons with disabilities for FY2017 (Tokyo Metropolis)

September. 2017

Received the FY2015 Japan Organization for Employment of the Elderly, Persons with Disabilities and Job Seekers President's Award for Effort (excellent site for employment of persons with disabilities) (Japan Organization for Employment of the Elderly, Persons with Disabilities and Job Seekers)

September. 2015



Selected for inclusion in FY2014 Diversity Management Selection 100 (Ministry of Economy, Trade and Industry)

March. 2015

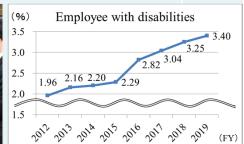
Received the Minister of Health, Labour and Welfare Award (the highest award) for FY2013 for "Workplace improvement best practices for employment of persons with disabilities"

September.

(hosted by Japan Organization for Employment of the Elderly, Persons with Disabilities and Job Seekers under the auspices of the Ministry of Health, Labour and Welfare)

2013





The former Emperor and the Empress visited the Tokyo Head Office Clerical Work Support Center in connection with the Company's receipt of the Minister of Health, Labour and Welfare Award

<Reference>



- (1) Nihonbashi Muromachi Mitsui Tower Midtown Clinic opened. (Departments gradually started providing services.)
 - Health check-up/examination department: Service started on May 18, 2020.
 - Outpatient treatments: Service started on May 11, 2020.
- (2) GRAND HIMEDIC CLUB "HIMEDIC Tokyo Nihonbashi Course" service started (June 3, 2020)
- (3) Exclusive membership resorts, YOKOHAMA BAYCOURT CLUB HOTEL & SPA RESORT and THE KAHALA HOTEL & RESORT YOKOHAMA, to opened on September 23, 2020
- (4) Acquisition of Land for membership resort hotel development site [land: Takayama City, Gifu Prefecture] (September 28, 2020)
- (5) Notice of Revision of the Financial Results Forecast, Payment of a Dividend of Surplus (Interim Dividend), and Revision of the Dividend Forecast released (November 10, 2020)

^{*}The 28th Resorttrust Ladies, which is an annual golf championship the Company has been sponsoring for many years, and DUNLOP SRIXON Fukushima Open whose venue was to be the Group's golf course were cancelled this year.

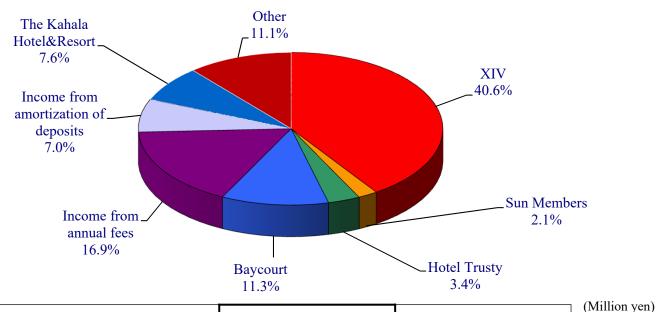
(Billion yen)

	2020/9	2019/9	YoY	2020/9 Progress rate
	results	results	Change	of contract
The KAHALA Club Hawaii	0.3		+0.3	(cumulative)
Yokohama Baycourt Club	12.0	11.4	+0.6	88.1%
Laguna Baycourt Club	3.1	6.8	(3.7)	
XIV Rokko SV	(0.4)	0.5	(0.9)	47.0%
Ashiya Baycourt Club	8.9	4.7	+4.2	97.1%
XIV Yugawara Rikyu	(0.9)	1.6	(2.5)	75.9%
Other Hotels	3.1	5.7	(2.7)	
Hotel Membership Total	26.1	30.8	(4.7)	_
Golf	0.4	0.2	+0.1	
HIMEDIC	2.9	2.9	(0)	
Total	29.4	33.9	(4.6)	

^{*} Progress rate of the total contract amount

(Billion yen)

		1		(Difficit yell)
		2020/9 results	2019/9 results	YoY Change
The KA	HALA Club Hawaii	0.1		+0.1
Yokoh	ama Baycourt Club	10.4	10.3	+0.0
Lagu	na Baycourt Club	2.7	6.2	(3.5)
X	IV Rokko SV	(0.3)	0.4	(0.8)
Ashiy	ya Baycourt Club	7.9	4.3	+3.6
XIV Yugawara Rikyu		(0.9)	1.4	(2.3)
(Other Hotels		4.7	(3.0)
Hotel	Membership Total	21.7	27.4	(5.7)
	Yokohama Baycourt Club	+20.1	(5.5)	+25.6
Deferred Sales	Laguna Baycourt Club	_		
Sures	XIV Rokko SV			
All Hotels		41.8	21.9	19.9
Other		0.3	0.3	(0)
Members	ship Operations Total	42.0	22.2	+19.9



	2020/9 results	2019/9 results
XIV	10,207	17,636
Sun Members	520	2,392
Hotel Trusty	854	3,243
Baycourt	2,851	4,794
Income from annual fees	4,247	4,182
Income from amortization of deposits	1,756	1,788
The Kahala Hotel&Resort	1,904	3,735
Other	2,800	4,394
Total	25,143	42,167

X Sun Members Resorpia Hakone was closed on Nov.30,2020

^{*}Reclassified under extraordinary losses/income as they represent income during the facility closure period(annual fees(881) million yen, amortization of deposits (360) million yen

< Reference > Operations by category 2Q FY2020 (April to September)



<HOTEL>

Number of overnight visitors (T				
	2018/9 results	2019/9 results	2020/9 results	
XIV	986	987	536	
Sun Members	210	212	39	
Hotel Trusty	349	348	90	
Baycourt	105	152	90	

Occupancy rates			(%)
	2018/9 results	2019/9 results	2020/9 results
XIV	52.7	52.9	29.7
Sun Members	58.3	61.8	13.1
Hotel Trusty	91.1	88.3	18.8
Baycourt	46.2	46.0	28.0

Spending per visitor (ye				
	2018/9 results	2019/9 results	2020/9 results	
XIV	18,380	17,857	19,039	
Sun Members	10,920	11,273	10,238	
Hotel Trusty	9,654	9,314	9,487	
Baycourt	33,142	31,497	31,372	

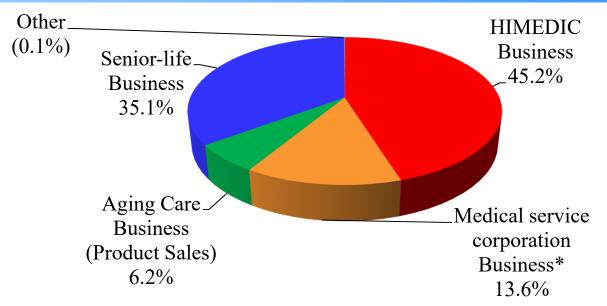
<Reference>

2020/9 results (operationg only)
36.4
20.2
21.2
29.4

^{*} The denominator excludes the number of rooms at facilities during the closure.



Sales of Medical Segment 2Q FY2020 (April to September)



	2019/9	2020/9
	results	results
HIMEDIC Business	8,490	8,211
Medical service corporation Business*	2,549	3,043
Aging Care Business(Product Sales)	1,157	1,282
Senior-life Business	6,587	5,645
Other	(19)	1,347
Total	18,764	19,532

XOperation support for general medical service business, etc.

Senior residences and private nursing homes>

		_
	2019/9	2020/9
	results	results
Occupancy rates(%)	87.3	86.5
number of rooms	2,100	2,100

<Reference> Effects of Deferred Revenue from properties before hotel opening (FY)



 \ll Method of recording sales and income from property before hotel opening \gg P.30 Registration fee treated as Sales upon signing.

Sales or Cost of the real estate

deferred until the Hotel opens

Fiscal year Ro		Results for FY2014 (2015/3)		Results for FY2015 R (2016/3)		Results for FY2016 (2017/3)		Results for FY2017 (2018/3)		Results for FY2018 (2019/3)		Results for FY2019 (2020/3)		Results for FY2020 (2021/3)	
Deferred sales and inc		Sales	Income	Sales	Income	Sales	Income	Sales	Income	Sales	Income	Sales	Income	Sales	Income
•	Value deferred							(3.5)	(1.2)	(6.2)	(2.1)	(10.5)	(3.4)		
Yokohama Baycourt	Value realized													+20.1	* +7.1
Laguna	Value deferred					(10.2)	(3.2)	(10.4)	(3.4)						
Baycourt	Value realized							1	<i>></i>	+20.5	* +7.1				
MIND II ON	Value deferred			(2.1)	(0.4)	(1.4)	(0.3)	(1.1)	(0.2)			2			
XIV Rokko SV	Value realized			0			f			+4.7	* +1.1	1			
Ashiya	Value deferred			(15.3)	(5.4)	(6.1)	(2.2))			
Baycourt	Value realized					l		+21.2	* +8.2						
XIV	Value deferred	(4.7)	(1.3)	(5.5)	(1.7)					_					
Yugawara Rikyu	Value realized	-	,	` `	L	+10.2	* +3.4								
XIV Toba Bettei	Value deferred	(6.3)	(1.7)												
(From FY 2013)	Value realized	1		+9.8	* +3.0	1									
Value affected	l(Single Year)	(11.0)	(3.0)	(13.2)	(4.6)	(7.5)	(2.3)	+6.2	+3.4	+18.9	+6.1	(10.5)	(3.4)	+20.1	+7.1

^{*} Realized Value (Results) includes the difference between the preliminary cost and the fixed cost

	Results fo	or FY2014	Results fo	r FY2015	Results fo	or FY2016	Results fo	r FY2017	Results fo	r FY2018	Results fo	r FY2019	Target for	r FY2020
Financial highlights	(201	15/3)	(201	6/3)	(20	17/3)	(201	8/3)	(201	9/3)	(202	0/3)	(202	:1/3)
of consolidated results	Sales	Operating income												
Disclosed figures (Recorded value)	120.4	16.0	142.2	18.6	143.5	13.5	165.4	17.7	179.5	18.9	159.1	11.6	165.0	11.0
(For reference)① Value excluding effects of deferred values	131.4	19.1	155.4	23.2	151.0	15.8	159.2	14.3	160.7	12.8	169.7	15.0	144.9	3.9
(For reference)② ①+ Excluding effects of extra costs	131.4	19.1	155.4	23.8	151.0	17.0	159.2	16.2	160.7	14.4	169.7	16.0	144.9	5.8

<Reference>



Income and Accounting for a Core XIV Facility (Before completion of construction)

	Contract	Framework	Completion of Co	nstruction	
Total payment (100%)	60% of sale price received	80% of sale price received	100% of sale price received		
Security deposit (10%)	Member pays deposit upon signing contract			Liability incurred when contract signed*2	*2 After facility opens sale is amortized.
Registration fee (40%)	Member pays registration fee upon signing contract			Sale recorded when contract signed	
Real estate cost (50%)	Member pays 10% of total payment upon signing contract	Member pays 20% of total at framework raising	Member pays 20% of total upon completion	Sale recorded when facility opens	
xample: Membership _l	price of 10 million yen	E	Completion of	At Opening	Earnings

Sale amount recorded						
10 million yen						
Total contract amount:						
Real estate: 5 million yen						
Registration fee: 4 million yen						
Security deposit: 1 million yen						

Contract	Framework	Construction Of Construction	At Opening
1 million yen			
4 million yen			
1 million yen*1	2 million yen*1	2 million yen*1	1
6 million yen	2 million yen	2 million yen	
4 million yen			5 million yen*1
*1 The real estate cost i	Cost of Sales 3.5 million yen		

revenue after the facility opens.

Balance-sheet liability recorded *2 Sale recorded (when contract signed) Sale recorded (when facility opens)

Recorded

^{*2} After facility opens, sale is amortized.



RESORTTRUST GROUP

Resorttrust, Inc. IR Division

https://www.resorttrust.co.jp/english/ir/

Disclaimer Regarding Forward-looking Statements

Any statements in this presentation document, other than those of historical fact, are forward-looking statements about the future performance of Resorttrust, Inc. and its group companies, which are based on management's assumptions and beliefs in light of information currently available, and involve risks and uncertainties. Actual results may differ materially from these forecasts.