Financial results Presentation For the year ended June 30, 2015 Resorttrust, Inc. (Securities code 4681)

"Ashiya Baycourt Club" (Scheduled to be opened on February, 2018)

Disclaimer Regarding Forward-looking Statements

Any statements in this presentation document, other than those of historical fact, are forward-looking statements about the future performance of Resorttrust, inc. and its group companies, which are based on management's assumptions and beliefs in light of information currently available, and involve risks and uncertainties. Actual results may differ materially from these forecasts.

Topics for the year ending March 31, 2016

- (1) Opened Grand HIMEDIC Club's new examination facility "HIMEDIC Tokyo Bay Imaging Center". (April 27, 2015)
- (2) Holding of the Resorttrust Ladies golf championship was held at Maple Point Golf Club. (from May 29 to May 31, 2015)
- (3) Announcement of Membership Sales Launch for Exclusive Membership Resort "ASHIYA BAYCOURT CLUB HOTEL & SPA RESORT".(June 8, 2015)
- (4) Announcement of Establishment of New "Grand HIMEDIC Club" Facility and Membership Sales Launch for "HIMEDIC Tokyo Bay Course". (June,15 2015)
- (5) At the 42nd Annual General Meeting of Shareholders, we held the first Overseas expansion Anniversary Commemorative Dividend(¥3) for the acquisition of "The Kahala Hotel & Resort" for the Fiscal Year Ending March 31, 2015.(June 26, 2015)
- (6) At the 42nd Annual General Meeting of Shareholders, Resorttrust, Inc. adopted an Audit & Supervisory Committee structure to audit and oversee the directors' execution of duties.(June 26, 2015)
- (7) Following the last year, provided Grandee Nasu Shirakawa Golf Club's course in the Dunlop Srixon Fukushima Open. (from July 23 to July 26, 2015)
- (8) Started operating the Private Nursing Home"Suncrea Hongo (Bunkyo-ku, Tokyo)" (August 1, 2015)
- (9) Notice of Revision of Forecasts and Revision of Dividend Forecasts (August 6, 2015)
- (10) "XIV Toba Bettei" will be opened.(March, 2016)

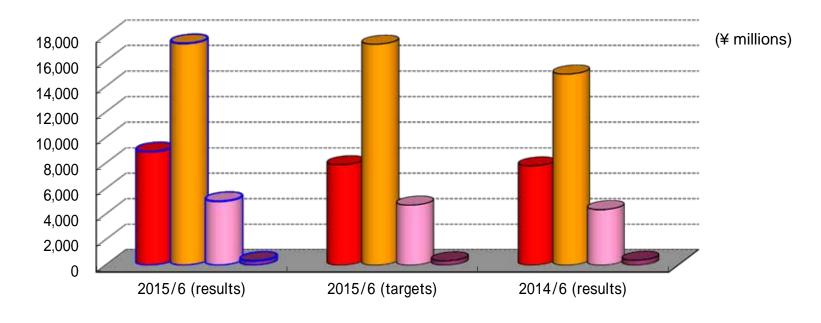


(¥ millions)

| | 2015/6 (results) | 2015/6 (targets) | Difference | 2014/6 (result) | Change |
|------------------|---------------------|---------------------|------------|--------------------|--------|
| Net Sales | 31,680 | 30,300 | +4.6% | 27,559 | +15.0% |
| Operating Income | 3,431 | 1,600 | +114.4% | 2,993 | +14.6% |
| Ordinary Income | 3,994 | 1,900 | +110.2% | 3,266 | +22.3% |
| Net Income | 3,281 | 1,600 | +105.1% | 1,918 | +71.0% |

Segment Sales





Membership
Hotel and Restaurant

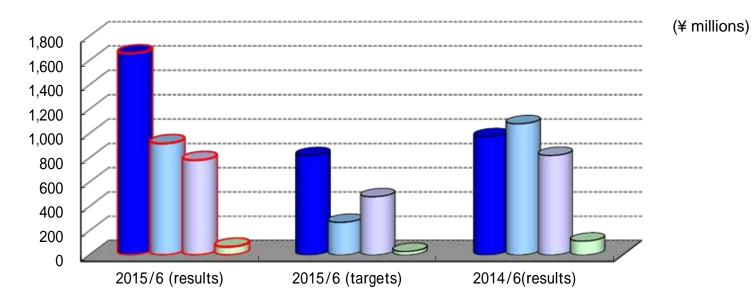
estaurant
Medical
Other

(¥ millions)

| | Membership | Hotel and Restaurant | Medical | Other | Total |
|------------------|------------|----------------------|---------|---------|--------|
| 2015/6 (results) | 8,919 | 17,392 | 5,023 | 345 | 31,680 |
| 2015/6 (targets) | 7,900 | 17,330 | 4,720 | 350 | 30,300 |
| Difference | +12.9% | +0.4% | +6.4% | (1.4%) | +4.6% |
| 2014/6 (results) | 7,805 | 14,987 | 4,369 | 397 | 27,559 |
| Change | +14.3% | +16.0% | +15.0% | (13.1%) | +15.0% |

Segment Operating Income

R-76



■Membership ■Hotel and Restaurant ■Medical ■Other

| | Membership | Hotel and Restaurant | Medical | Other | Total |
|------------------|------------|----------------------|---------|---------|---------|
| 2015/6 (results) | 1,659 | 920 | 782 | 68 | 3,431 |
| 2015/6 (targets) | 820 | 270 | 480 | 30 | 1,600 |
| Difference | +102.4% | +240.9% | +63.0% | +129.0% | +114.4% |
| 2014/6(results) | 975 | 1,081 | 821 | 115 | 2,993 |
| Change | +70.1% | (14.9%) | (4.8%) | (40.5%) | +14.6% |

(¥ millions)

| | | | | | 1 | · | (¥ billions) |
|-----------------------------|-------------------|-------------------|------------|-------------------|--------|--|-------------------------------|
| | 2015/6 results | 2015/6 targets | Difference | 2014/6 results | Change | * Progress rate of contract (cumulative) | 2016/3 revision targets |
| XIV Kansai | - | 2.0 | - | _ | - | - | 22.0 |
| Ashiya Baycourt Club | 4.6 | 2.9 | +1.7 | - | +4.6 | 5.9% | 22.8 |
| XIV Yugawara Rikyu | 3.1 | 4.1 | (1.0) | _ | +3.1 | 20.9% | 15.9 |
| XIV Toba Bettei | 3.9 | 3.2 | +0.7 | 2.7 | +1.2 | 62.8% | 13.7 |
| Other Hotels | 2.9 | 2.7 | +0.3 | 6.5 | (3.6) | - | 9.0 |
| Hotel Membership Total | 14.5 | 12.9 | +1.6 | 9.2 | +5.3 | - | 61.4 |
| Golf | 1.2 | 0.8 | +0.4 | 0.3 | +0.9 | - | 1.6 |
| Membership Operations Total | 15.7 | 13.7 | +2.0 | 9.5 | +6.2 | - | 63.0 |
| HIMEDIC | 1.3 | 1.0 | +0.3 | 1.1 | +0.2 | - | 4.7 |
| Total | 17.0 | 14.6 | +2.3 | 10.6 | +6.3 | - | 67.7 |

* Progress rate of the total contract amount

revised on Aug.6 2015

R-76

Sales of Membership Segment



A . I . III.

| | | | | | | | | | | (¥ billions) |
|------------|---------------------------------------|---|----------------|---|-----------------|------------|-------------------|--------|---|-------------------------------|
| | | |)15/6 sults | | 015/6 argets | Difference | 2014/6 results | Change | | 2016/3 revision targets |
| XIV | ' Kansai | | - | | | - | - | - | | |
| Ashiya B | aycourt Club | | 4.2 | | 2.7 | +1.5 | - | +4.2 | ~ | 20.3 |
| XIV Yu | gawara Rikyu | ۲ | 2.8 | Y | 3.8 | (1.0) | - | +2.8 | | 14.4 |
| XIV T | oba Bettei | | 3.4 | | 3.0 | +0.4 | 2.5 | +0.9 | | 12.5 |
| Othe | er Hotels | | 2.4 | | 2.1 | +0.2 | 5.5 | (3.2) | | 7.4 |
| Hotel Mer | nbership Total | | 12.7 | | 11.6 | +1.1 | 8.1 | +4.6 | | 54.7 |
| Deferred | XIV Kansai Ashiya Baycourt Club | | - (2.3) | | (1.5) | (0.9) | - | (2.3) | | (11.1) |
| Sales | XIV Yugawara Rikyu |) | (1.5) | 1 | (2.1) | +0.6 | - | (1.5) | | _ (8.1) |
| | XIV Toba Bettei | | (1.8) | | (1.7) | (0.1) | (1.5) | (0.3) | | 9.9 |
| All | Hotels | | 7.0 | | 6.3 | +0.7 | 6.6 | +0.4 | | 45.4 |
| | Golf | | 1.0 | | 0.7 | +0.3 | 0.2 | +0.8 | | 1.1 |
| Su | ubtotal | | 8.0 | | 7.0 | +1.0 | 6.8 | +1.2 | | 46.5 |
| (| Other | | 0.9 | | 0.9 | +0.0 | 1.0 | (0.1) | | 2.5 |
| Membership | Operations Total | | 8.9 | | 7.9 | +1.0 | 7.8 | +1.1 | | 49.1 |

revised on Aug.6 2015

Sales of Hotel and Restaurant Segment

Other THE KAHALA. 6.2% 11.0% Income from amortization of _ XIV deposits 43.2% 4.2% Income from membership fee_ 9.8% Grandee Golf Club 4.7% **Baycourt** Sun Members Hotel Trusty-6.2% 6.3% 8.4% (¥ millions) 2016/3 2015/6 2014/6 2015/6 targets results revision targets results XIV 7,518 7.598 7,456 32,909 Sun Members 1.089 1.120 1.066 4.852 Hotel Trusty 1,458 1,305 1.260 5.587 1.083 1.000 956 4.607 Baycourt Grandee Golf Club 826 803 789 2.972 Income from membership fees 1.702 1.659 1.654 6.712 Income from amortization of deposits 720 731 714 2.916 THE KAHALA 1,921 1.990 8.162 Other 1,071 1,119 1.088 4,959 17,392 17.330 14.987 73.680 Total

revised on Aug.6 2015

R-76

< HOTEL >

| Number of overnight v | /isitors | | | | | (Thousands) |
|-----------------------|----------|---------|---------|---------|---------|------------------|
| | 2014/6 | 2015/6 | 2015/6 | 2014/3 | 2015/3 | 2016/3 |
| | results | results | targets | results | results | revision targets |
| XIV | 392 | 395 | 395 | 1,816 | 1,815 | 1,826 |
| Sun Members | 114 | 115 | 118 | 475 | 496 | 498 |
| Hotel Trusty | 144 | 154 | 147 | 559 | 603 | 618 |
| Baycourt | 28 | 34 | 29 | 124 | 135 | 143 |
| Occupancy rates | | | | | | (%) |
| | 2014/6 | 2015/6 | 2015/6 | 2014/3 | 2015/3 | 2016/3 |
| | results | results | targets | results | results | revision targets |
| XIV | 48.3 | 48.7 | 48.4 | 53.7 | 54.0 | 54.6 |
| Sun Members | 62.8 | 63.8 | 64.6 | 62.8 | 64.7 | 66.2 |
| Hotel Trusty | 87.3 | 91.3 | 88.8 | 87.1 | 89.7 | 90.9 |
| Baycourt | 46.0 | 55.7 | 49.6 | 48.3 | 53.2 | 57.1 |
| Spending per visitor | | | | | | (¥) |
| | 2014/6 | 2015/6 | 2015/6 | 2014/3 | 2015/3 | 2016/3 |
| | results | results | targets | results | results | revision targets |
| XIV | 19,016 | 19,007 | 19,233 | 17,586 | 17,822 | 18,020 |
| Sun Members | 9,273 | 9,444 | 9,422 | 9,457 | 9,591 | 9,725 |
| Hotel Trusty | 8,729 | 9,421 | 8,862 | 8,514 | 8,835 | 9,029 |
| Baycourt | 33,812 | 31,678 | 33,549 | 32,854 | 32,458 | 32,182 |

< Senior residences and private nurcing homes >

2014/6 2015/6 2015/6 2014/3 2015/3 2016/3 revision targets results results results results targets 73.9 82.6 82.9 76.6 80.8 88.2 Occupancy rates 902 907 907 813 907 1,025 number of rooms

Suncrea Hongo : We acquired in Aug 2015.

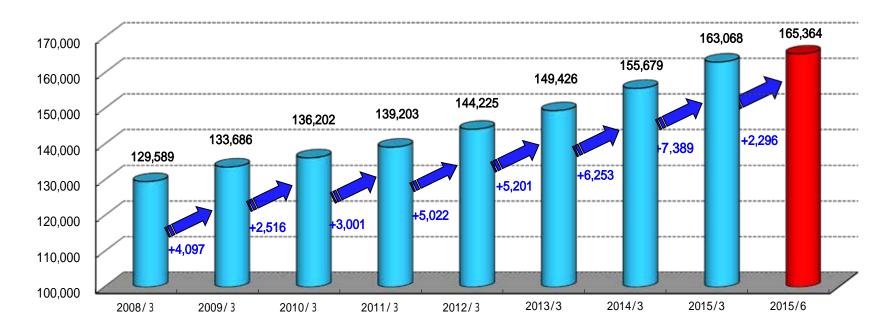
revised on Aug.6 2015

(%)

Number of Members



(Members)



| | | | | | | | (Members) |
|-------------------------|----------|--------|-------------|--------|---------|---------|-----------|
| | Baycourt | XIV | Sun Members | Golf | Medical | Cruiser | Total |
| 2015/3 | 8,493 | 74,870 | 35,572 | 30,635 | 13,070 | 428 | 163,068 |
| 2015/6 | 8,669 | 75,737 | 35,467 | 31,404 | 13,644 | 443 | 165,364 |
| Change 2015/3-2015/6 | +176 | +867 | (105) | +769 | +574 | +15 | +2,296 |
| Change 2014/3-2014/6 | +30 | +1,034 | (85) | +261 | +537 | +17 | +1,794 |



HIMEDIC Tokyo Bay (Scheduled to be opened on Autumn, 2015)

Consolidated Balance Sheets

R=7-6

| | | | | | | | (¥ millions) |
|---|---------|---------|----------|--|---------|---------|--------------|
| | 2015/3 | 2015/6 | Change | | 2015/3 | 2015/6 | Change |
| Total current assets | 158,323 | 138,242 | (20,081) | Total current liabilities | 61,595 | 66,607 | +5,012 |
| Cash and deposits | 53,687 | 34,206 | (19,481) | Notes and accounts payable-trade | 1,096 | 975 | (120) |
| Notes and accounts receivable-trade | 5,994 | 7,713 | +1,718 | Short-term loans payable | 11,663 | 11,424 | (238) |
| Operating loans | 27,448 | 28,457 | +1,008 | Current portion of bonds | 450 | 1,779 | 1,329 |
| Short-term investment securities | 42,193 | 32,432 | (9,760) | Accounts payable-other and accrued expenses | 20,890 | 15,952 | (4,938) |
| Merchandise, raw materials and supplies | 1,628 | 1,599 | (29) | Advance received | 13,304 | 18,215 | +4,911 |
| Real estate for sale | 2,010 | 2,022 | +12 | Other | 14,191 | 18,260 | +4,068 |
| Real estate for sale in process | 18,497 | 23,910 | +5,413 | Total noncurrent liabilities | 224,466 | 210,867 | (13,599) |
| Deferred tax assets | 3,714 | 2,885 | (828) | Bonds payable and long-term loans payable | 71,361 | 67,990 | (3,371) |
| Other | 3,148 | 5,014 | +1,866 | Long-term guarantee deposited | 103,154 | 98,900 | (4,253) |
| Total noncurrent assets | 232,508 | 244,949 | +12,441 | Bonds with subscription rights to shares | 35,558 | 30,275 | (5,283) |
| Property, plant and equipment, net | 153,784 | 152,403 | (1,380) | Other | 14,391 | 13,700 | (690) |
| Intangible assets | 3,351 | 3,356 | +5 | Total liabilities | 286,062 | 277,475 | (8,587) |
| Investments and other assets | 75,372 | 89,189 | +13,817 | Net Assetes | 104,769 | 105,717 | +947 |
| | | | | Shareholders' equity | 94,768 | 99,537 | +4,768 |
| | | | | Treasury shares | (2,705) | (2,570) | +135 |
| | | | | Accumulated Other Comprehensive Income | 7,670 | 6,105 | (1,565) |
| | | | | Subscription rights to shares | 57 | 31 | (25) |
| | | | | Minority interests | 4,978 | 2,614 | (2,364) |
| Total assets | 390,832 | 383,192 | (7,639) | Total liabilities and net assets | 390,832 | 383,192 | (7,639) |



| | | (¥ millions) |
|---|----------|--------------|
| | 2014/6 | 2015/6 |
| Net cash provided by (used in) operating activities | 1,802 | (5,283) |
| Net cash provided by (used in) investment activities | (16,729) | (18,002) |
| Net cash provided by (used in) financing activities | 2,304 | (2,119) |
| Effect of exchange rate changes on cash and cash equivalents | (0) | (33) |
| Net increase (decrease) in cash and cash equivalents | (12,621) | (25,437) |
| Cash and cash equivalents at end of period | 39,343 | 40,022 |

Targets for 2016/3



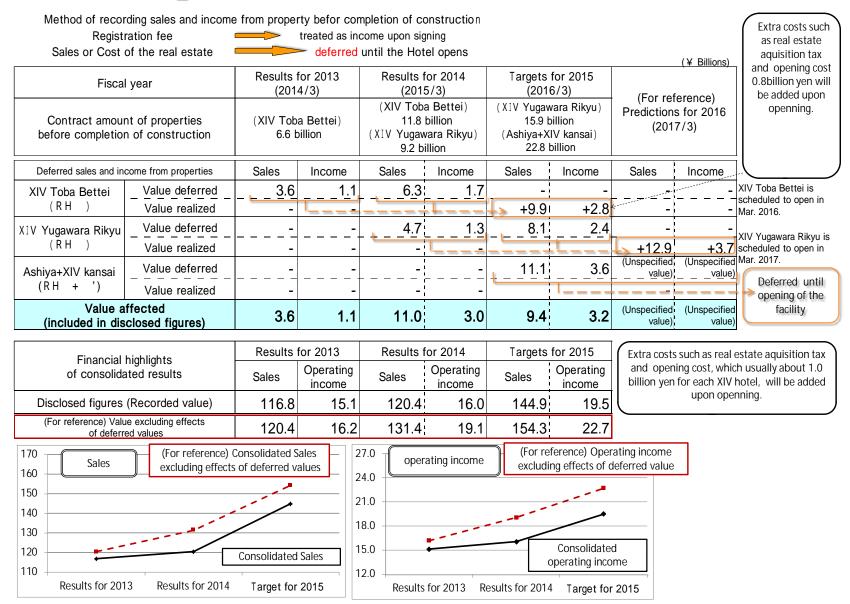
| | 2015/3 2016/3 (results) (revision tar | | - |
|--------------------------------|--|----------------|---------|
| | (¥ millions) | (¥ millions) | Change |
| Net sales | 120,401 | 144,900 | + 20.3% |
| Operating income | 16,041 | 19,500 | +21.6% |
| (vs. net sales (%)) | 《13.3%》 | 《13.5%》 | +21.0% |
| Ordinary income | 20,206 | 20,600 | + 1.9% |
| (vs. net sales (%)) | 《16.8%》 | 《14.2%》 | τ 1.9/0 |
| Net income | 11,851 | 13,300 | +12.2% |
| <pre>《vs. net sales (%)》</pre> | 《9.8 %》 | 《9.2% 》 | +12.2% |

revised on Aug.6 2015

| Net income per share (¥) | 120.30 | 128.04 |
|--------------------------|--------|--------|
| Annual Cash dividend (¥) | 43.00 | 46.00 |

It included the commemorative dividend ¥ 3 announced May 12, 2015.

Effects of Deferred Revenue from properties before completion of construction



Net Sales by segment for the FY ending March 31, 2016



<Sales>

(¥ millions)

| | 2015/6 (result) | 2016/3 (revision targets) | | |
|----------------------|--------------------|------------------------------|---------|--|
| Membership | 33,590 | 49,060 | + 46.1% | |
| Hotel and Restaurant | 65,462 | 73,680 | + 12.6% | |
| Medical | 19,746 | 20,740 | +5.0% | |
| Other | 1,602 | 1,420 | (11.4%) | |
| Total | 120,401 | 144,900 | +20.3% | |

revised on Aug.6 2015

Operating Income by segment for the FY ending March 31, 2016



<Operating Income>

(¥ millions)

| | 2015/6 (result) | 2016/3 (revision targets) | |
|----------------------|--------------------|------------------------------|---------|
| Membership | 6,230 | 11,310 | + 81.5% |
| Hotel and Restaurant | 4,906 | 3,900 | (20.5%) |
| Medical | 4,287 | 3,850 | (10.2%) |
| Other | 617 | 440 | (28.7%) |
| Total | 16,041 | 19,500 | + 21.6% |

revised on Aug.6 2015

List of new facilities



The opening schedule and the facilities name, there are a possibility to be a change in the future.



(February, 2018)

RESORTTRUST GROUP

http://www.resorttrust.co.jp/

(Securities code 4681)