


# Financial results Presentation For the 6-month Period Ended September 30, 2021



"SANCTUARY COURT TAKAYAMA ART GALLERY RESORT" (Started Membership Sales on June 21, 2021)

\* The image shows the "Galle's forest- Art Nouveau" that will be completed at the Hida-Takayama Museum of Art, which is attached to the hotel.

Resorttrust, Inc. (Securities code 4681)

# **Contents**

	RESORTTRUST GROUP
<ul> <li>2Q FY2021 Financial Summary, Highlights of 2Q FY2021, Business Forecast for FY2021(April to March), Segment Results, Overview of 2Q FY2021.</li> </ul>	P. 2-16
•Mediumterm Management Plan "Connect 50" Rolling Plan, BS/CF, Business Forecast for FY2021	P. 17-23
• Our group's ESG Outline and SDGs initiatives	P. 24-27
• References	P. 28-40

# ①Membership sales: <u>Record contract volume</u> in the first half 2Q FY2021: (Hotel) 37.9 billion yen, (Medical) 3.7 billion yen

- \*The contract volume of 20.5 billion (for about 3 months) for the new product "SANCTUARY COURT TAKAYAMA", which was launched for membership sales on June 21, led the overall performance. The contract volume was 14% higher than the previous record of 33.2 billion in the first half of FY2015 (when Ashiya Baycourt Club was launched). For the full year, the company plans to post 69.8 billion contracts, 8% higher than the record high of 64.8 billion in FY2015.
- Medical memberships also hit a record high of 3.7 billion yen, 27% higher than the 2.9 billion yen in the first half of fiscal 2019.
- The number of group members increased by 3,527 in the first half of the year (at a record high pace).

The ratio of new contracts also rose significantly.

(In the first half of the previous fiscal year, the number of new subscribers increased by only 1,227, mainly due to rank-up contracts.)

# 2Hotel and restaurant business turned profitable in the first half.

- In the Corona disaster, there is a noticeable recovery trend in the occupancy of membership hotels.
- •Due to the spread of corona infection and the declaration of a state of emergency, the occupancy rate of member resort hotels in the first half of the year was only about 80% higher than the previous two years (FY2019). However, the occupancy rate of exibu hotels for the single month of October exceeded that of the previous two years.

# **3**Upward revision of full-year consolidated earnings forecast (profit)

- In addition to the planned 8 billion in operating income for the current fiscal year, we expect to defer 7 billion in profits from Takayama until the opening of the new plant, which means 15 billion in actual sales for the current fiscal year.
- •Operating income for the previous fiscal year was 14.7 billion, but this includes 7.1 billion in realized income from the opening of Yokohama, which means 7.6 billion on a real sales basis for the previous fiscal year.
- •Final profit of 7.0 billion planned for the current fiscal year, an increase of +17.2 billion from the previous fiscal year, and expected to recover to the same level as the previous two fiscal years (FY2019: actual 7.1 billion).

# Financial Highlights 2Q FY2021

**RESORTTRUST GROUP** 

(Million yen)

		2019/9 (results)	2020/9 (results)	2021/9 (results)	YoY Difference	Change FY2019	2021/9 (initial plan)
Net Sales	A	84,197	86,276	76,430	(11.4%)	(9.2%)	79,800
<b>Operating Income</b>	В	8,501	9,980	5,132	(48.6%)	(39.6%)	3,700
Ordinary Income		8,750	11,159	6,810	(39.0%)	(22.2%)	3,800
Net Income		5,499	5,696	5,408	(5.1%)	(1.7%)	3,000
<b>Evaluated net sales</b>	A+A'	89,626	66,198	87,052	+31.5%	(2.9%)	84,800
<b>Evaluated Operating Income</b>	B+B'	10,324	(704)	10,013	+10,717	(3.0%)	6,000

#### 5,429 9.513 Deferred revenue (real estate sales) (20,078)Changes in revenue recognition standard 1,107 Adding evaluation on net sales 5,429 (20,078)10,621 Deferred revenue (real estate sales) 1.823 (7.142)3,773 Changes in revenue recognition standard 1,107 (3,542)Recording of extraordinary losses during the closure 1,823 (10,684)4,880 Adding evaluation on operating income

## [Evaluated Net Sales/Operating Income]

Figures calculated on a sales evaluation basis after deducting accounting factors specific to the spread of COVID-19 infections as well as booking of real estate profits of sales of unopened properties. Adoption of new accounting standard in the current fiscal year is not a temporary factor; however, evaluation was conducted using the same standard as in the past to compare with figures in the previous years.

### <YoY Difference>

In hotel operations and other operations, self-restraint from personal consumption as a result of the issuance of a state of emergency due to the spread of COVID-19 infections had an impact on our business in the six-month period under review. However, membership sales remained very strong mainly for SANCTUARY COURT TAKAYAMA, which began in June.

In the six-month period under review, accounting figures for net sales and each income decreased, as real estate income (net sales of 20,078 million yen, income of 7,142 million yen) that had been deferred for sales in FY2019 was recorded in a lump sum when YOKOHAMA BAY COURT CLUB opened in September 2020.

However, evaluated net sales and evaluated operating income, indicators of real performance for the six-month period under review excluding the effects of deferrals, etc., increased significantly from the previous year.

### <Change FY2019>

Compared to pre-COVID-19 times (FY2019), the negative impact on occupancy rates was particularly large for facilities for general customers in hotel operations; however, evaluated net sales and evaluated operating income, indicators of real sales performance, were generally at the same level as those in 2019, as membership sales increased significantly.

<sup>\*</sup>Effect of changes in revenue recognition standard, not including accounting for loyalty points.

<sup>\*</sup>Income attributable to owners of parent is labelled as "Net income" in this document.

# Business Forecast for FY2021 (April to March)

**\*\*Upward Revision of Full-Year Earnings** Forecasts (November 10, 2021)

### **RESORTTRUST GROUP**

(Million yen)

	2020/3 (results)	2021/3 (results)	2022/3 (revision targets)	YoY Difference	Change FY2019	2022/3 (initial targets)
Net SalesA	159,145	167,538	153,000	(8.7%)	(3.9%)	158,200
Operating IncomeB	11,652	14,707	8,000	(45.6%)	(31.3%)	7,000
Ordinary Income	12,476	17,647	9,600	(45.6%)	(23.1%)	6,700
Net Income	7,135	(10,213)	7,000	+ 17,213	(1.9%)	4,700
Evaluated net salesA+A'	169,665	147,460	173,600	+17.7%	+2.3%	170,200
Evaluated Operating IncomeB+B'	15,029	4,009	16,800	+319.1%	+11.8%	12,200

Sreakdowi	ı of eva	luation o	calcul	ation>

Deferred revenue (real estate sales)	10,520	(20,078)	18,800
Changes in revenue recognition standard	-	-	1,800
Adding evaluation on net salesA'	10,520	(20,078)	20,600
Deferred revenue (real estate sales)	3,377	(7,142)	7,000
change in revenue recognition standard	-	-	1,800
Recording of extraordinary losses during the closure	-	(3,556)	-
Adding evaluation on operating incomeB'	3,377	(10,699)	8,800

### [Evaluated Net Sales/ Operating Income]

Figures calculated on a sales evaluation basis after deducting accounting factors specific to the spread of COVID-19 infections as well as booking of real estate profits of sales of unopened properties. Adoption of new accounting standard in the current fiscal year is not a temporary factor; however, evaluation was conducted using the same standard as in the past to compare with figures in the previous years.

### <YoY Difference>

Net sales, operating income, and ordinary income decreased due to realization of deferred revenue in the previous year upon opening of YOKOHAMA BAYCOURT CLUB; however, evaluated operating income, an indicator of real sales performance, is expected to improve substantially.

- The financial results forecast has been revised upward due to steady growth in membership sales through the six-month period under review and recording of subsidy, etc. under non-operating income. (Please refer to p.21 for more information on assumptions for the Business Forecast.)

### <Change FY2019>

Evaluated net sales and evaluated operating income, indicators of real sales performance, are expected to be higher than those for 2019.

<sup>\*</sup>Effect of changes in revenue recognition standard, not including accounting for loyalty points.

<sup>\*</sup>Income attributable to owners of parent is labelled as "Net income" in this document.

# Segment Sales and Operation Income 2Q FY2021 (April to September) RESORTTRUST GROUP

(Million yen)

		2019/9 (results			20/9 oults)		21/9 sults)	YoY Change	Change FY2019
	Net Sales	22	2,164		42,036		20,855	(50.4%)	(5.9%)
Manahanahin	Operating Income	8	3,147		14,390		6,296	(56.2%)	(22.7%)
Membership	Evaluated net sales	<b>*3</b> 27	7,593	<b>*3</b>	21,958	<b>*2.3</b>	30,480	+38.8%	+10.5%
	Evaluated Operating Income	<b>*3</b>	9,970	<b>%3</b>	7,248	<b>*2.3</b>	10,180	+40.5%	+2.1%
Hotel&	Net Sales	42	2,167		25,143		34,382	+36.7%	(18.5%)
	Operating Income	1	,478		(3,181)		128	+3,310	(91.3%)
Restaurant	Evaluated Operating Income	1	,478	<b>%1</b>	(6,399)		128	+6,528	(91.3%)
	Net Sales	19	9,532		18,764		20,840	+11.1%	+6.7%
Medical	Operating Income	3	3,040		2,515		2,594	+3.1%	(14.7%)
Medical	Evaluated net sales	19	9,532		18,764	<b>※2</b>	21,836	+16.4%	+11.8%
	Evaluated Operating Income	3	3,040	<b>%1</b>	2,190	<b>※2</b>	3,591	+63.9%	+18.1%
Other	Net Sales		332		333		352	+5.7%	+5.8%
Other	Operating Income		255		254		271	+6.7%	+6.3%
Head Office	Operating Income	(4	,420)		(3,998)		(4,159)	(161)	+261
	Net Sales	84	1,197		86,276		76,430	(11.4%)	(9.2%)
T 4 1	Operating Income	8	3,501		9,980		5,132	(48.6%)	(39.6%)
Total	Evaluated net sales	89	9,626		66,198		87,052	+31.5%	(2.9%)
	Evaluated Operating Income	10	0,324		(704)		10,013	+10,717	(3.0%)

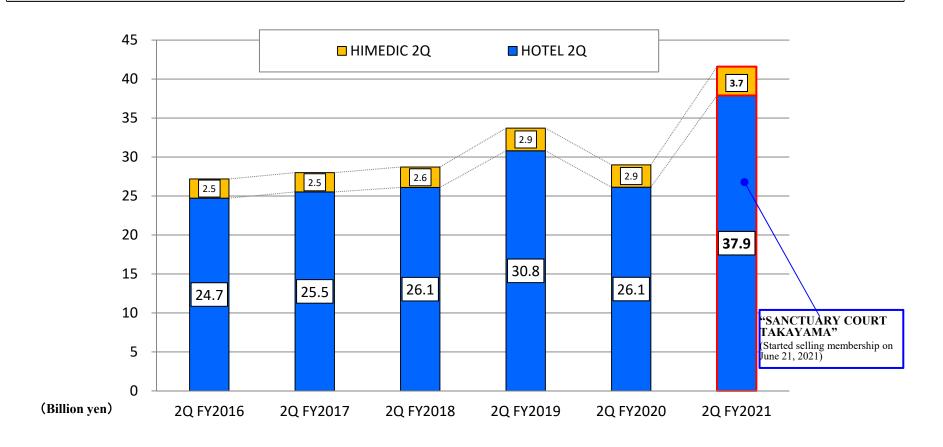
<sup>\*1.</sup> Deducting the effect that fixed costs and other expenses incurred during the closure in 2Q FY2020 were recorded as extraordinary losses (including the effect in selling, general and administrative

<sup>\*2.</sup> Deducting the negative effect of adoption of new revenue recognition standard in 2Q FY2021 (calculated by the previous method)

<sup>\*3.</sup> Adjusted for deferred sales and income on real estate portion of revenue from sales of unopened properties (added). Adjusted for realization of deferred sales and income across periods upon opening of facilities (deducted)

Contract value of hotel memberships remained very strong mainly for the new product, SANCTUARY COURT TAKAYAMA, whose membership sales began in June 2021, <a href="https://doi.org/10.1016/j.june-2021.10.1016/j.june-2021.10.1016/j.june-2021.10.1016/j.june-2021.10.1016/j.june-2021

HIMEDIC membership sales as well remained strong, also hitting a record high for the first half.



# New brand "SANCTUARY COURT" membership launched

**RESORTTRUST GROUP** 

### "SANCTUARY COURT TAKAYAMA ART GALLERY RESORT" Overview



Start of sales	June 21, 2021
Scheduled date of opening	March 2024
Total number of rooms	121
Supplemental facilities	Hida-Takayama Museum of Art, Italian restaurant, Japanese restaurant, Bar, Spa, Treatment Salon, Exhibition room, Executive Room, Boutique, etc.
Membership price	¥7.37 million(annual 10 stay nights-type)~¥34.79 million(annual 20 stay nights-type)

## **♦** Contracts (in September)

- Number of Members Final Target :4,356 members (If all are sold as 10-stay night products)
- •Sale of 1,680 units on a contract basis (June 21 to September 30)
- •Contract amount 20.5billion yen. (as of the end of September) (Progress rate of contract was about 38.7%)





Hotel/Reception

Art gallery/ Galle's forest~Art nouveau

Art gallery/Robby

### **♦**SDGs initiatives

- •Install electric vehicle (EV) chargers to reduce electric energy use and CO2 emissions, use of geothermal heat via well water, adopt total heat exchangers, etc.
- . Aiming for regional vitalization and revitalization

The museum attached to the hotel exhibits artworks inherited from the former Hida-Takayama Museum of Art. Furthermore, spaces are provided for young artists to exhibit their works in museums and other places to support their development.









### **♦**COVID-19 Countermeasures

- Reduce chances of person-toperson contact by introducing smart check-in
- Layout to support in-room dining (install dining tables in some guest rooms)
- All seats in Japanese restaurants are semi-private, and Italian restaurants have terrace seating
- Install an outdoor viewing area (sky terrace) on the roof

### "SANCTUARY COURT" Overview

Membership is valid/Form of rights

- Membership is valid for 50 years from opening of the hotel
- Land: General fixed term land lease right, building: unit ownership (same as before)

Number of stay nights granted

- •annual 20 stay nights-type: 1 room/available to 18 members
- •annual 10 stay nights-type: 1 room/available to 36 members

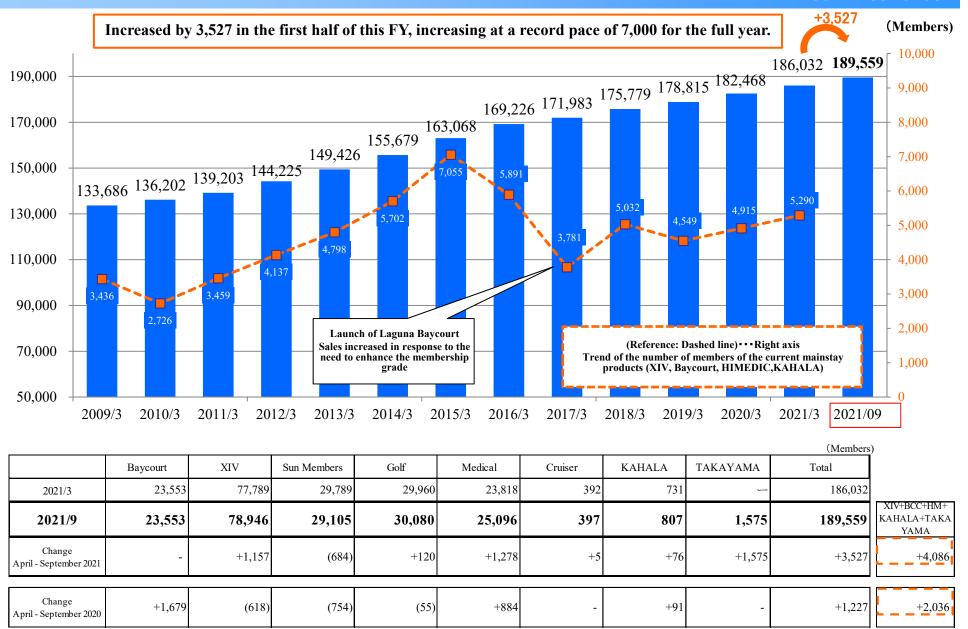
Use of assigned stay nights through exchange

•Exchange of stay nights is available between membership resort hotels XIV and Baycourt Club

Unused rights for stay nights when using the floating system (with upper limit) \*Use of a certain number of stay nights through using the floating system without losing rights is possible, only for use of facilities with membership. (annual 20 stay nights-type: 10 nights a month/ annual 10 stay nights-type: 5 nights a month)

# Number of Members

### **RESORTTRUST GROUP**



# Increase in affluent sector, membership during the increased appeal of

# ① Increase in the number of customers (members)

New membership subscription routes, channels, product enhancement, contract numbers (contract values), improvement of contract efficiency

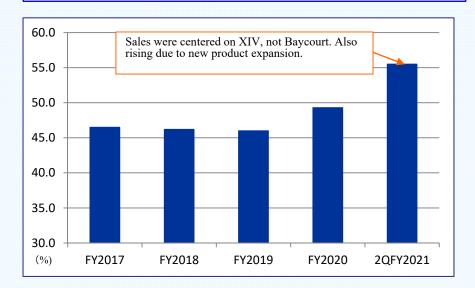
⇒ Sales strategies, use of digitalization



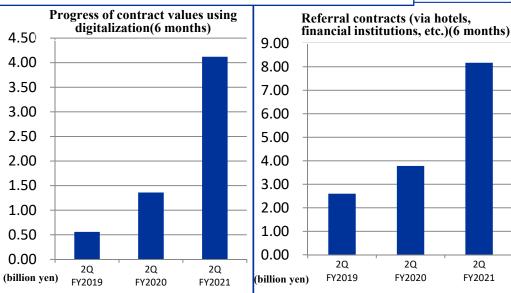
Expansion of targeted customers and development areas (Kanto, overseas)

⇒ Brand strategies, enhancement of recognition

New sales ratio (ratio of units sold other than by switching or additional purchase)



Expansion of sales channels and improvement of contract efficiency



# [Digital marketing]

Use email newsletter and other means to contribute to efficient sales activities based on customers' interests and desired timing. Targeting 8.0 billion yen in the final year of the Rolling Plan.

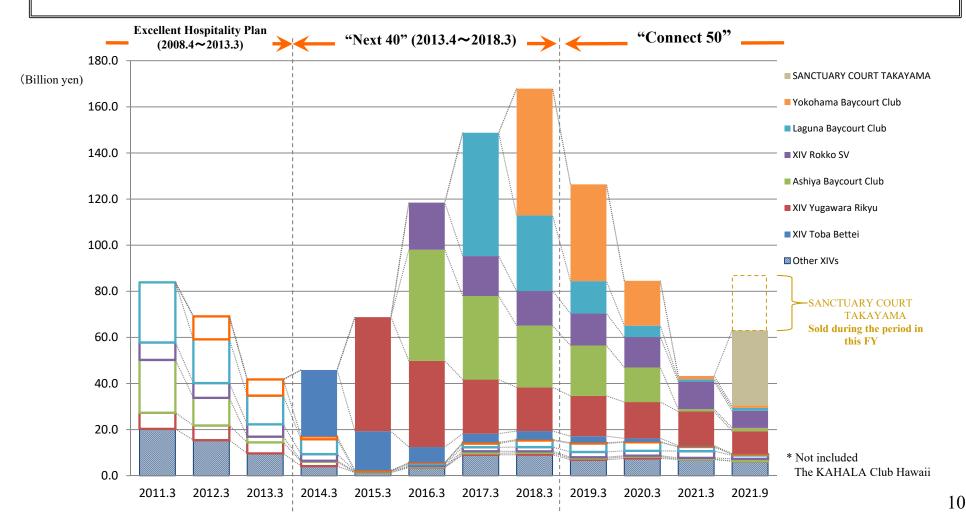
# [Increase in referral contracts]

Number of referral contracts via hotels, financial institutions, and other organizations has increased. Significant progress compared to first half of the year.

# Trend of sales inventories (contract value basis)

RESORTTRUST GROUP

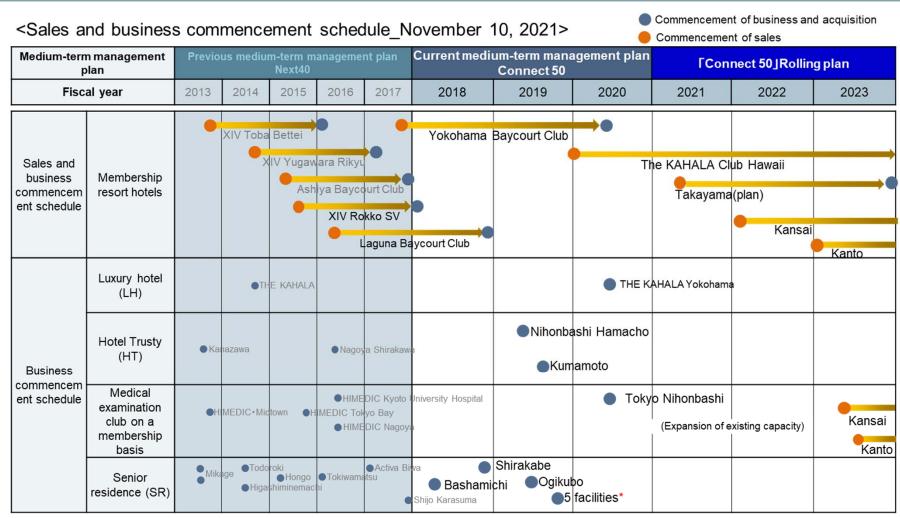
- During the period of the before the last medium-term management plan (April 2008 to March 2013) when the Group postponed development in view of the collapse of Lehman Brothers and the impact of the earthquake, inventories shrank.
- During the period of the previous medium-term management plan (April 2013 to March 2018), inventories temporarily increased to over 160 billion yen as the Group accelerated development and sales in response to the accumulated demand.
- Inventories decreased about 120.0 billion yen three years after the current medium-term management plan was launched. The Group has sales inventories amounting to over 80.0 billion yen as of June 30, 2021, sufficient for 1 to 1.5 years. (Not including the KAHALA Club Hawaii)



# **Group's Development Schedule(~FY2023)**

RESORTTRUST GROUP

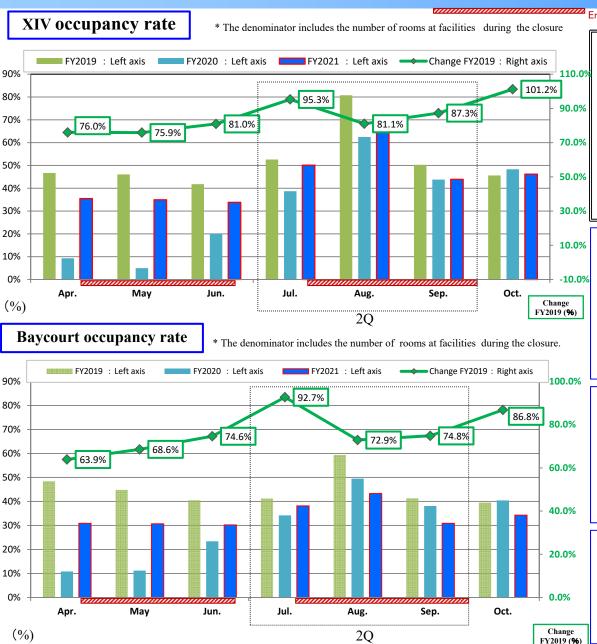
(Membership resort hotel) In consideration of the inventory situation, <u>properties for sale will be expanded in the Chubu, Kanto and Kansai regions</u> between FY2021 and FY2023. While maintaining a constant development pace in line with sales plans, the scale of guest room numbers will be somewhat smaller than before on average. Aim to realize destination hotels, <u>where guests can relax in hotel rooms and the hotel stay itself becomes the purpose of travel.</u>
(Medical examination club on a membership basis) Plan to expand the capacity of existing facilities through the extension of floors and other means at the Nagoya facility, and to open new facilities in Kansai and Kanto regions in 2024 and beyond



<sup>&</sup>quot;Private Nursing Home "Felio Tamagawa" "Felio Seijyo" "Felio Tenjin" "Felio Momochi" & "Resius Momochi"

# Trends in Hotel occupancy rate by months 1

RESORTTRUST GROUP



Emergency Declared (FY2021)

- As many facilities were temporarily closed during the period of April-June in 2020, comparison with the same period in 2019 is shown as a broken line.
- The trajectories of recovery of occupancy rates of XIV and Baycourt Club were generally similar.
- As for non-membership hotels, those inHawaii are showing signs of recovery; however, occupancy rates remained weak at the moment.

## (Apr-Jun 2021)

The occupancy rates dropped once again due to the fourth wave of COVID-19 (70-80% of the same period in 2019). Restrictions were imposed on drinking/eating establishments, including limitations on opening hours and the time for guests to dine.

## (Jul-Sep 2021)

The situation of COVID-19 infection temporarily calmed down in July, and the occupancy rates were close to the level of the same month in 2019; however, they were greatly affected in August and September.

### (October 2021)

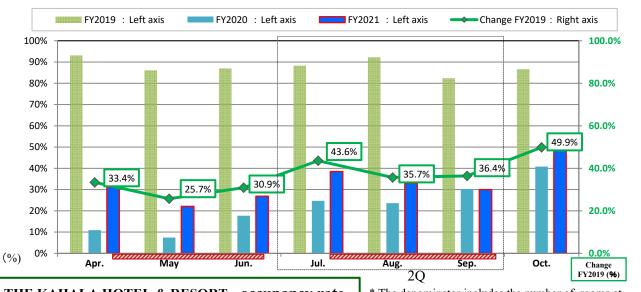
As the state of emergency was lifted or eased in many areas, recovery became clear again. The occupancy rates for 2020 include the positive effect from the Go To Travel Campaign, and those for 2019 include the negative effect from the typhoon.

# Trends in Hotel occupancy rate by months 2

RESORTTRUST GROUP

**Hotel Trusty occupancy rate** 

The denominator includes the number of rooms at facilities during the closure.



Occupancy rates have continued to be greatly affected by the state of emergency due to the spread of COVID-19 infection; however, in October, they recovered to close to 50% of the level in 2019.

Business and inbound demand remains sluggish.

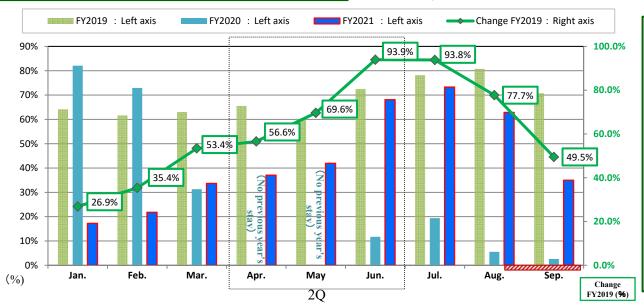
Emergency Declared (FY2021)

We will work to roll out new efforts such as long-term stay plans, and at the same time, focus our efforts on providing information about our services to membership holders and attracting customers.

THE KAHALA HOTEL & RESORT occupancy rate

\* The denominator includes the number of rooms at facilities during the closure.

Tighter Regulations in Hawaii (FY2021)



Occupancy rates have continued to show improvement since January, due mainly to increased stays by travelers outside Japan, and the improvement trend became particularly clear in June and july (94% of the level of June and july in 2019).

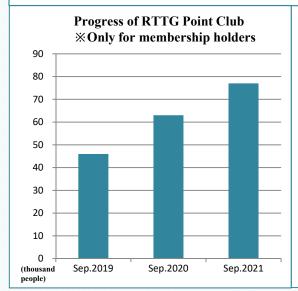
As the State restrictions were tightened in August and September, occupancy rates stagnated; however, they are expected to increase significantly once the restrictions are lifted and Japanese tourists return.

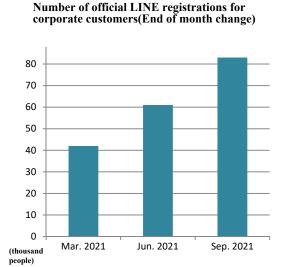
\* There is a three-month time lag for inclusion in consolidated profit and loss.

# Examples of initiatives for (2) growth based on "Membership Model"

RESORTTRUST GROUP

## Introduce a system for customers that leads to strengthening points of customer contact and cross selling





### [ RTTG Point Club ]

Introduction from April 2019(Exceeds 50% of members after member data integration)

Promptly provide information about plans and other matters, which were previously provided in printed newsletters, and also provide information about the Group's products.

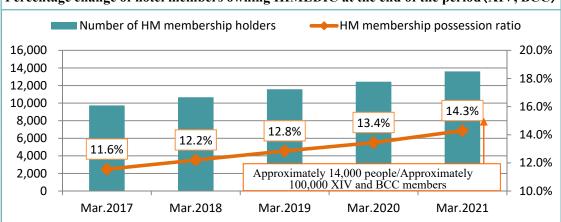
# [Registering to the official LINE app]

Introduction from September 2020. Focus our efforts on providing information to corporate employees on an individual basis. For the time being, we aim for 200 thousand registrations.

## **Enrich the internal evaluation system for cross** selling 1

Promote reciprocal use by connecting the group's businesses horizontally. Strengthen the design of incentives for sales promotion.

## Percentage change of hotel members owning HIMEDIC at the end of the period (XIV, BCC)



### Increase stay duration per guest, expand service domains

⇒ close membership ties that last for a lifetime, cross selling



Increase frequency of use per guest, expand to families, employees, etc.

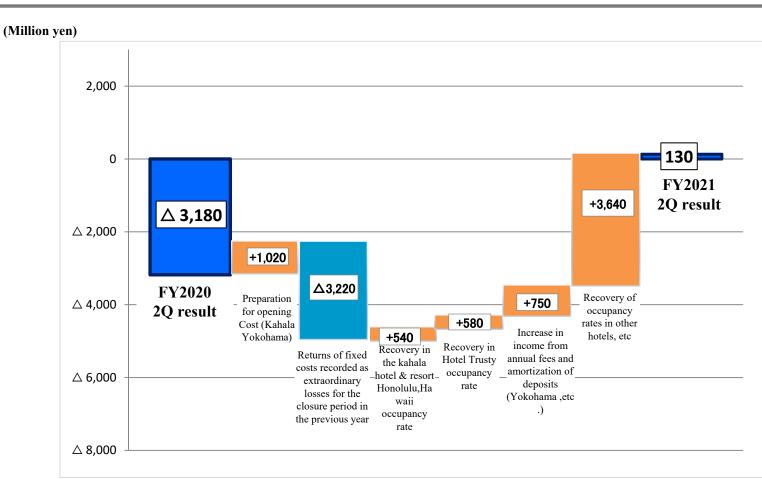
**⇒** Promotion of "Connect," strengthen points of contact

2 Increase spending per guest (member)

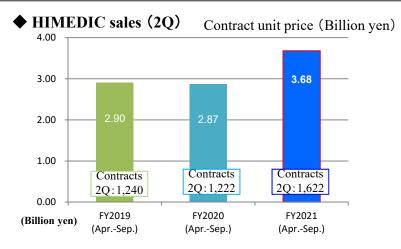
# Hotel and Restaurant Segment's Operating Income for 2Q FY2021 (compared with the same period of the previous FY) RESORTIRUST GROUP

Last year, an operating loss of 6.0 billion yen was recognized when considering fixed costs recorded as extraordinary losses for the closure period as operating expenses.

In the six-month period under review, the amount of operating loss was significantly reduced due to the recovery in occupancy rates, mainly in membership hotels, while returns of some fixed costs were controlled, Returned to the black for the first half. Although the impact of COVID-19 has not completely been eliminated, we are aiming to return to the black throughout the fiscal year.

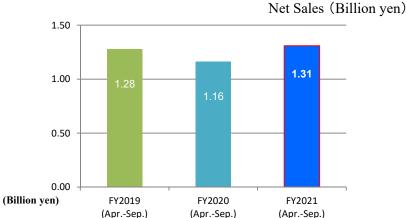


Sales of HIMEDIC memberships in 2Q FY2021 remained strong, and performance exceeded that in the 2Q of 2020 and 2019. Non-membership health check-ups, which were temporarily closed from April to May in 2020, and Aging Care Business were also solid. Occupancy rates at senior residences continue to fluctuate.



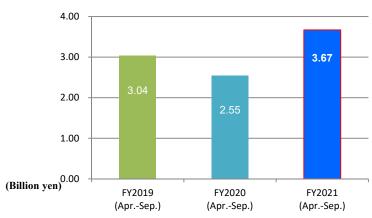
Needs expanded even during the COVID-19 crisis, with an increase in sales at HM's original sales organization.

# **♦** Sales of Aging Care Business(2Q) **※** Product Sales



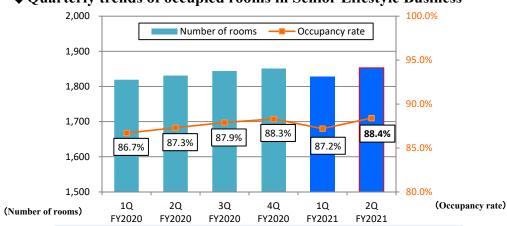
Product sales also grew steadily on a year-on-year basis, especially for the Munoage brand. Most recently, a new brand "est're" was released.

# **♦**Medical service corporation Business (2Q)



Non-membership health check-ups remain solid. Results for FY2021 include the effect of one subsidiary added in the scope of consolidation (net sales of about 0.40 billion yen).

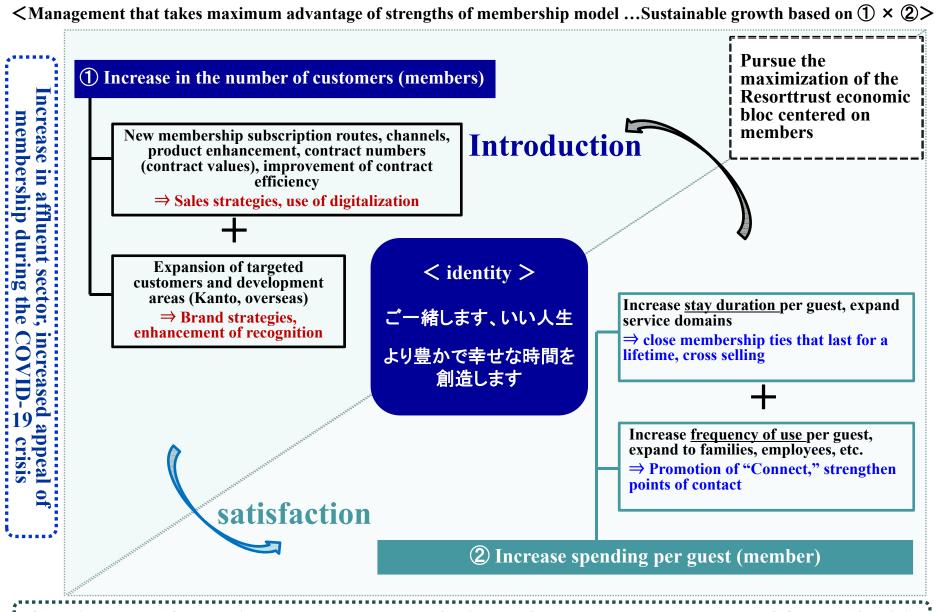
## **♦**Quarterly trends of occupied rooms in Senior Lifestyle Business



The situation has been particularly difficult in facilities of healthy occupant type, partly due to the impact of COVID-19; however, most recently, it has recovered partly due to progress in vaccination.

# Vision for growth based on membership model ①×②

RESORTTRUST GROUP



Growing needs for services related to peace of mind, safety, and health under the COVID-19 crisis

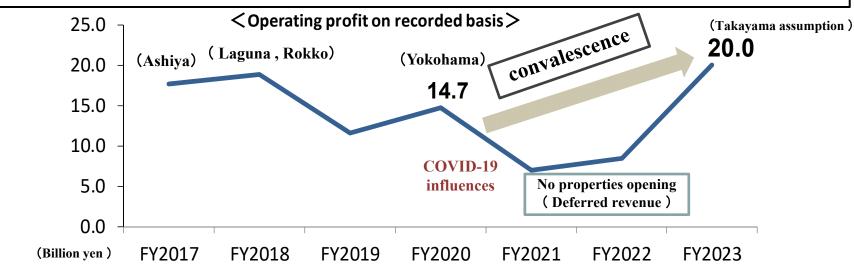
### **RESORTTRUST GROUP**

# Quantitative Image (~FY2023)

(billion yen)

index	3rd year of current medium-term management plan (FY2020)	Rolling Plan (Final FY2023)	Remarks
Net sales	167.5	190.0	
Operating income	14.7	20.0	Expect record high sales and
Ordinary income	17.6	20.0	profits.
Net income attributable to owners of parent	(10.2)	13.0	
Dividend payout ratio	— ※final deficit	Approximate 40%	Expect record high dividend amount
ROE	(8.4)%	Approximate 10%	No change from the past

# Anticipate recovery to levels exceeding pre-COVID times in the period of this rolling plan



# **Consolidated Balance Sheets**

# RESORTTRUST GROUP

~			
(M	lı l	100	ven)

	1	ı		T			Million yen
	2021/3	2021/9	Change		2021/3	2021/9	Change
Total current assets	152,856	139,405	(13,450)	Total current liabilities	100,777	135,200	+34,422
Cash and deposits	48,367	33,958	(14,409)	Notes and accounts payable-trade	1,335	1,113	(222)
Notes and accounts receivable-trade	9,032	25,753	+16,720	Short-term loans payable	22,080	16,229	(5,851)
Operating loans	58,268	51,835	(6,432)	Current portion of bonds	150	150	
Short-term investment securities	10,695	500	(10,194)	Current portion of bonds with share acquisition rights	29,728	29,707	(21)
Merchandise, raw materials and supplies	2,173	2,352	+178		22,102	16,505	(5,597)
Real estate for sale	15,668	11,482	(4,185)	Advance received	3,548	54,464	+50,916
Real estate for sale in process	3,685	7,373	+3,687	Unearned revenue	18,103	11,981	(6,122)
Other	4,964	6,149	+1,185	Other	3,727	5,048	+1,321
Total noncurrent assets	254,386	260,479	+6,092	Total noncurrent liabilities	185,673	157,594	(28,079)
Property, plant and equipment, net	176,366	176,769	+403	Bonds payable and long-term loans payable	44,154	32,197	(11,957)
Intangible assets	9,218	8,497	(721)	Long-term guarantee deposited	103,950	104,905	+954
Deferred tax assets	11,551	17,967	+6,415	Long-term unearned revenue	14,185	8	(14,177)
Other	57,250	57,245	(4)	Other	23,383	20,483	(2,899)
				Total liabilities	286,451	292,794	+6,342
				Net Assets	120,791	107,090	(13,700)
				Shareholders' equity	115,904	102,730	(13,174)
				Treasury shares	(1,787)	(3,520)	(1,732)
				Accumulated Other Comprehensive Income	1,462	2,607	+1,144
				Subscription rights to shares	313	313	
				Non-controlling interests	4,898	4,959	+61
Total assets	407,243	399,885	(7,357)	Total liabilities and net assets	407,243	399,885	(7,357)

# Consolidated Cash Flows 2Q FY2021 (April to September) RESORTTRUST GROUP

() T'1	1.	`
( M11	lıon	yen)
( TATH	поп	yCII

	2020/9	2021/9
Cash flows from operating activities	(4,640)	(1,073)
Cash flows from investing activities	(22,764)	3,325
Cash flows from financing activities	32,999	(20,703)
Effect of exchange rate changes on cash and cash equivalents	(7)	57
Net increase (decrease) in cash and cash equivalents	5,586	(18,393)
Cash and cash equivalents at beginning of period	21,376	52,756
Cash and cash equivalents at end of period	26,963	34,362

## <Consolidated Targets>

(Million ven)

Consonanted Largets			(ivilineir yeir)
	FY2020 results	FY2021 revision targets	Change
Net sales	167,538	153,000	(14,538)
Operating income	14,707	8,000	(6,707)
Ordinary income	17,647	9,600	(8,047)
Net income	(10,213)	7,000	+17,213
Net income per share (yen)	_	65.59	_
Annual Cash dividend (yen)	30	30	_

<Operating Income by Segment (before allocation)> (Million yen)

		FY2020 results	FY2021 revision targets	Change
Manah anahin a	Net sales	66,523	38,000	(28,523)
Memberships	Operating income	22,951	11,200	(11,751)
Hotel & Restaurant	Net sales	60,322	72,000	+11,677
Hotel & Restaurant	Operating income	(6,165)	(800)	+5,365
M- 4:1	Net sales	40,022	42,300	+2,277
Medical	Operating income	6,341	5,600	(741)
0.1	Net sales	670	700	+29
Other	Operating income	531	700	+168
head office costs	Operating income	(8,952)	(8,700)	+252
T 1	Net sales	167,538	153,000	(14,538)
Total	Operating income	14,707	8,000	(6,707)

## <Net Sales / Operating Income >

### ·Realization of revenue deferred in the previous year

(realization of the deferred revenue recorded upon opening of facilities, excluding revenue deferred during the year)

FY2020: Net sales of 20.1 billion yen and operating income of 7.1 billion yen for Yokohama Baycourt Club

FY2021: None

### •Revenue deferred during the fiscal year (due to sales of unopened properties)

FY2020: None

FY2021: Net sales of 18.8 billion yen fall and operating income of 7.0 billion yen fall for Takayama

• Differences from start-up costs associated with the opening

FY2020: Yokohama Baycourt Club/KAHALA

FY2021: None

Depreciation cost

Yokohama Baycourt Club/KAHALA (following the opening), Decrease due to impairment loss, etc.

•Increase in membership fees and income from amortization of deposits Yokohama Baycourt Club, increased membership of HM and XIV

### •Impact of changes in profit recognition standards

HIMEDIC and Facilities for the elderly: Net sales and operating income of 1.8 billion yen fall

•Fixed costs and other expenses incurred during the closure of the facilities will be recorded as extraordinary losses.

FY2020: 3.5 billion yen (facility fixed costs/fixed income including annual fees)

FY2021: None

## <Non-operating and Extraordinary Items>

•FY2020: Subsidy income of 3.8 billion yen

FY2021: 1.6billion yen

•FY2020: Fixed costs during closed periods, etc. 3.5 billion yen

FY2021: None

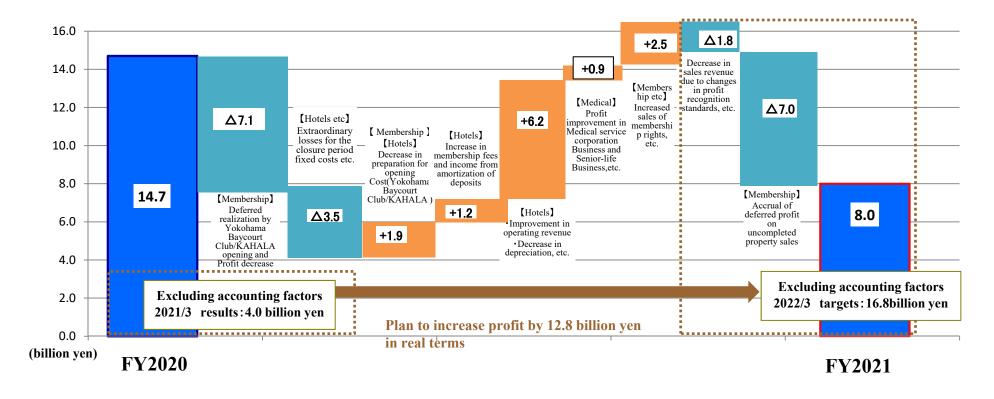
•FY2020: impairment loss of 22.0 billion yen

FY2021: None

# Business Forecast for FY2021 Operating Income (Effects of deferred revenue)

RESORTTRUST GROUF

- **Lower profit was mainly due to deferred realization.** (Hotel opening in the previous FY : Yokohama Baycourt Club ⇒ In this FY:nothing,change in accounting in this FY, etc.)
- If not for the above reasons, the profit is expected to increase.



<sup>\*</sup> Recording of the real estate portion of revenue from pre-opening sales of hotel memberships is deferred until the hotel's opening. Please refer to p.36 and p.38 for details.

# Initiatives and COVID-19 Countermeasures by Segment

RESORTTRUST GROUP

# Membei shir

# Hotel and Restaurant

# Medical

Head Office

## FY2020 (COVID-19 Countermeasures)

- Temperature check and thorough implementation of other infection prevention measures during sales activities
- Securing of productivity of flexible workstyles including telework and partial leave
- Marketing according to the economic situation by industry sector amid the COVID-19 crisis

### <Infection prevention measures and social distancing measures>

- Health check by questionnaire upon arrival, "non-stop check-in/out"
- •Use of V BLOCK Air, an airborne virus prevention product that contains ostrich antibodies
- In addition to in-room dining, we provide meals with thorough infection prevention measures.
- Thorough temperature check of employees, disinfection of public spaces, etc., every three hours
- <Cost reduction/operational measures>
- •Cost reduction centering on fixed costs (approx. 5.0 billion yen)
- •Offering information and attracting customers by using LINE WORKS, loyalty program apps and other apps.

### <Infection prevention measures and social distancing measures>

- Securing of goods for infection control (disinfectants, goggles, protective gear, etc.)
- Midtown Clinic: Cooperation with the Group's hotels and other facilities, instructions on measures to be taken and strengthening of sanitation management
- Health check-ups/examinations: Adjustment of operation according to the situation
- Released "MUNOAGE V BLOCK SPAY" and distributed to employees
- Facilities for the elderly: Thorough disinfection, restrictions on visitors, access to facilities, and going out

### <Enrichment of services for the Group's customers>

- Telemedicine from the first consultation \*Previously available only for return patients
- Group information dissemination to RTTG Point Club members. Consultation on infection countermeasures via telephone.
- Consideration of whether to apply for special loans (bank borrowings) to secure stable liquidity
- A commitment line of 85.0 billion yen has already been set up. \*Including 30.0 billion yen for earthquake recovery and acquisition
- \*Reduction of various expenses including partial return of executive compensation (Apr.-Jun.) and reduction (Jul. onward)
- Payment of the salary to employees as compensation during closure (Compensate for the amount added to the minimum amount set by the government.)
- Performs PCR tests and antibody tests for employees.

# FY2021 ("Connect 50" Rolling Plan First Year)

### <Increase of contract value>

- Launch of new products Strengthening of existing properties (XIV) sales
- •Improvement of productivity per hour through the promotion of flexible work arrangements and digitalization
- · Vitalization of the organization, improvement of retention rate
- Promotion of the use of facilities, pursuit of synergy

### <Initiatives to enhance occupancy rate>

- Notifications using apps, social media, etc., strengthen communication
- Vitalization of pleasure program (Customer Delight) and development of "brand employees"
- Marketing strategy utilizing IT and data analysis
- Development of potential customers from among corporations (and their employees)
- Use of Group synergies for promotion of use and innovation of non-membership hotels
- Improvement of revenue structure and promotion of work-style reform
- ⇒Return to profit in both membership and non-membership hotel businesses

### < Expansion of HIMEDIC membership sales >

- Launch of a new re-sale product at Yamanakako: "Double Course neo" Since April, 2024
- Enhancement and expansion of sales capacity (in Nagoya, etc.)

### <Senior Lifestyle Business>

- Strengthening of human resources, hardware, sales foundations, etc.
- ⇒ Strengthening of brand
- Increase in occupancy rates (Aim for 95% within the fiscal year)
- ⇒ Improvement of profitability

### <Medical service corporation Business and Aging Care Business>

• Proposal and permeation of new value through the launch of new brands Use of databases and AI to strengthen marketing

### <Digital Strategy and Human Capital Strategy>

- Promotion of diverse work styles to suit the times, strengthening of SDGs activities
- Amalgamation of Group human resources information and establishment of additional systems
- Improvement of labor efficiency and productivity through the promotion of obtaining multiple skills and jobs
- Strengthening of information security and revisiting thoroughness of information management

# Our group's ESG Outline 1

**RESORTTRUST GROUP** 

### **Resorttrust Group Management Philosophy**

Hospitality Charter [Code of Conduct]

medium-term management plan "Connect 50"

### Materiality for the Group's business (risks and opportunities)

- Demand for stay and accommodation facilities for affluent people and general consumers (Japan & overseas)
- Tourism-oriented nation, regional revitalization, labor shortages, promotion of diversity
- Enrichment of high-quality and safe services and facilities for seniors
- Rising needs for health maintenance and preventative medical care through
- R&D for highly advanced medical treatment and development of the aging care



**Resolution of social issues** Sustainable enhancement of corporate value

# Catagorization based on ESC issues

	Materiality for the Grou	o's business (risks and opportunities)	Specific initiatives (examples)	
Е	of recycling, prevention of contamination	development, energy saving, resource saving, promotion  nd irreplaceable asset for the resort business.>	Shift to LED, mega-solar, eco-stay     Use of eco-cars     Origami Action (biodiversity)     Use of coffee beans certified by Rainforest Alliance     Tree-planting during development, green campaign, etc.	
S			Enhancement of employment of persons with disabilities (received various awards)     Revision and reduction of working hours, increase of the number of holidays     Establishment of the Diversity Promotion Office, promotion of activities.	
	Medium-term target: Male employees taking childcare leave: 50%(March, 2024), ratio of female managers: 25%(April, 2025), number of holidays per year (hotel employees): 105 days→120 days (working hours: 2,085H→1,920H)		<ul> <li>Establishment of the Diversity Promotion Office, promotion of activity</li> <li>Declaration of "Health and Productivity Enterprise," White 500</li> <li>Kurumin certification obtained, enrichment of various internal plans</li> <li>Promotion of workstyle reform by promoting systematization.</li> </ul>	
	inbound demand  • Joint research and technological innovation cancer claims no precious lives"  • Enrichment of nursing care facilities and se < Through provision of a wide range of leisur discover and celebrate the very finest that life	e, health, and medical services to society, help customers	<ul> <li>Local recruitment (creation of employment in regions)</li> <li>Local production for local consumption, dietary education and regional activities</li> <li>Planning and participation in experiences in nature</li> <li>Securing of safety and quality of facilities and products</li> <li>Enhancement of facilities for health check-ups, enrichment of medical and nursing care facilities</li> <li>Development of equipment for Boron Neutron Capture Therapy</li> </ul>	
	from and cooperation with local governments, sucl	as the cities of Ashiya, Kumamoto, and Yokohama ess (senior lifestyle facilities: approx. 1,500 rooms→3,000 rooms)	(BNCT) → Start of clinical trial in November 2019	
G	diversity)	ers, management of various risks ement of the ratio of outside directors, promotion of orporate management because of the distinctive nature of	Structure: Company with Audit and Supervisory Committee     Voluntary committees: 2 (Remuneration Advisory Committee, Appointment Advisory Committee)     Ratio of outside directors: 35.3%, ratio of female directors: 11.8%     Establishment of the Risk Management Committee, enrichment of the structure	

# Our group's ESG Outline 2

### **<**External evaluation associated with ESG>

Smart Meal	The Company's 24 employee cafeterias received the highest recognition (three stars) under the Healthy Meal and Dietary Environment Consortium Smart Meal certification system.	August. 2021			
Selected as a constituent of the MSCI-japan-empowering-women-index(WIN)					
2021 健康経営優良法人 Health and productivity	Certified as one of the enterprises in the "Health and Productivity Enterprises 2021 list for the fifth consecutive year (Ministry of Economy, Trade and Industry, Nippon Kenko Kaigi)	February. 2021			
2020 Sompo Sustainability Index	Selected as a constituent of the SOMPO Sustainability Index for FY2020 list for the second consecutive year (Sompo Japan Nipponkoa Asset Management)	June. 2020			
	Received "Ikumen Ikuboss Award" as part of the Aichi Prefecture Family Friendly Company Commendations for FY2018 (Aichi Prefecture)	February. 2020			
Reception of Encouragement Award (President of Japan Organization for Employment of the Elderly, Persons with Disabilities and Job Seekers Award) for "Fiscal Year 2019 Good Example of Workplace Improvement for Employment of Persons with Disabilities" (Sponsor: Japan Organization for Employment of the Elderly, Persons with Disabilities and Job Seekers (independent administrative organization); Benefactor: Ministry of Health, Labour and Welfare)					
あいち女性障さ	Selected as an excellent company from among the "Aichi Shining Women Companies" for FY2019 (Aichi Prefecture)	October. 2019			



Obtained the Next-generation Certification Mark
known as "Kurumin certification" for the second time
in 2019 (Ministry of Health, Labour and Welfare)
*Obtained Kurumin certification for the first time in
2016.

January. 2019

Received the Excellent Company Award for Employment of Persons with Disabilities under Tokyo Metropolis' program for commendation of excellent companies for employment of persons with disabilities for FY2017 (Tokyo Metropolis)

September. 2017

Received the FY2015 Japan Organization for Employment of the Elderly, Persons with Disabilities and Job Seekers President's Award for Effort (excellent site for employment of persons with disabilities) (Japan Organization for Employment of the Elderly, Persons with Disabilities and Job Seekers)

September. 2015



Selected for inclusion in FY2014 Diversity Management Selection 100 (Ministry of Economy, Trade and Industry)

March. 2015

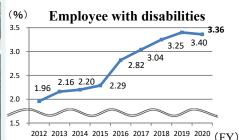
Received the Minister of Health, Labour and Welfare Award (the highest award) for FY2013 for "Workplace improvement best practices for employment of persons with disabilities"

September.

(hosted by Japan Organization for Employment of the Elderly, Persons with Disabilities and Job Seekers under the auspices of the Ministry of Health, Labour and Welfare)

2013





The former Emperor and the Empress visited the Tokyo Head Office Clerical Work Support Center in connection with the Company's receipt of the Minister of Health, Labour and Welfare Award

# SDGs and Sustainable Management Initiatives 1 RESORTIRUST GROU

Through its businesses, the Resorttrust Group conducts a variety of initiatives aimed at the sustainable development of business and society. In the future, we will establish a new organization that will pursue sustainability across the entire Group in earnest and pursue our business activities alongside the renewed identification of the Group's materialities (key issues).

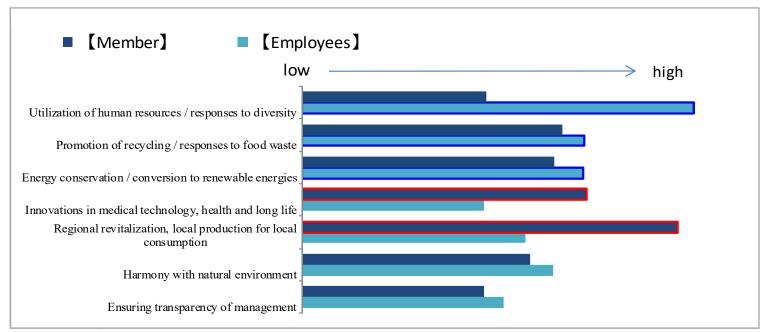






# Questionnaire survey conducted in March 2021>

• For the identification of materialities, the survey asked about respondents' expectations of the Group regarding social issues. Based on the following findings, we will further gather and consider the opinions of wide-ranging stakeholders.



# < Future Actions >

- •With a view to establishing an SDGs (sustainability) committee, launch an internal Group-wide project (May, FY2021).
- Identify targets (materialities)/priority order in that project.
- •Make those issues a common recognition and, based on the Group's management philosophy, consider KPIs in the medium-term management plan as well, and assess/verify their effectiveness.

# SDGs and Sustainable Management Initiatives Medical operations

Extend

healthy life

expectancy

Work on both **RESORTTRUST GROUP** 

# Create a society where cancer claims no precious lives

- High-precision cancer screening(Cancer detection rate = Disease rate)
- •Cancer treatment,BNCT, Advanced medicine
- **■HIMEDIC Yamanakako Course**

First in the world to introduce PET scanners for cancer screening Known as the "Yamanakako System" for its achievements, it has contributed greatly to the spread of PET in Japan and the improvement of cancer detection rates.

■HIMEDIC • Tokyo University Hospital Course Establishment of donation lectures

"Computerized Diagnostic Imaging / Preventive Medicine Course"

**■ HIMEDIC Kyoto University Hospital Course** 

Collaborative Research. "Research on factors involved in the development and progression of lifestyle diseases and complications, and the development of preventive strategies."

■ Boron Neutron Capture Therapy (BNCT) Clinical trials are underway The National Cancer Center Hospital Clinical trials are underway.

(Joint trial with STELLA PHARMA Co., Ltd)

# 3 क्ष्रिक्ष्य Healthy longevity in the age of 100-year life

**■**Preventive examinations for the elderly

HIMEDIC Tokyo Nihonbashi medical examination course: Introduction of examinations for lifestyle diseases and hormone balance. Aims to prevent the three major factors that lead to the need for nursing care.

■ Senior residences (Serviced senior residences, Private Nursing Home) rehabilitation

Nationally-qualified "training instructors" are in charge of rehabilitation. Such as physiotherapist, occupational therapist, and speech therapist.

■ Supplements / Healthy eating

Development of dietary supplements by Advanced Medical Care Corporation, a company that provides support for medical facilities

**■** Alzheimer disease check-ups

Analysis of HIMEDIC's Brain MRI Data by Professor Mori, Johns Hopkins University, USA. Effective utilization for medical checkups.

×1 "dementia" " Heart disease / cerebrovascular disease" " Sarcopenia frail / Osteoporosis"

# 5 ジェンダー平等を 実現しよう

# Support the Health of Working Women

**FEMTEC Operations** (FEMTEC=female+technology)

Social burden of menstrual-associated (billion yen)



Created based on Tanaka E Momoeda M,osuga Y et al.J Med Econ2013;16(11):1255-1266

\*\*Source: Health Care Industry Division, Ministry of Economy, Trade and Industry, "Women's Health Initiatives in Health Management," March, 2019 Current issues related to women's health in the workplacez

# Issues in professions with relatively large numbers of women ex.)Increase in mental health and smoking rates in

ex.)Increase in mental health and smoking rates in customer service roles, roles requiring a lot of standing, call center roles, and similar professions

### Issues in Menstruation

ex.)Loss of presenteeismand lack of literacy.

### Issues in Diseases Specific to Women.

ex.) Balancing work and gynecological checkups.

# Challenges in pregnancy and childbirth ex.)Loss of career opportunities, etc.

### Issues in Menopause

ex.)Balancing work and family care, and lost opportunities in the workplace

# -Temate+technology)

Possible improvements and effects

Improvement of

absenteeism

Improvement of presenteeism

Long-term human resource

Improvement of Engagement

### Market Opportunities in FEMTEC operations

•Global Femtec Market Size Forecast 2025:

Approximately 5.5 trillion yen (CB Insights, Inc.)

- Japan ranks 120th in the Gender Gap Index (156 countries) G7 bottom position
- Using technology to solve and support women's specific health issues. Contributing to the improvement of productivity and corporate performance by promoting a social environment in which women can work comfortably.

【 Efforts in the development of the Group's business 】

In addition to enriching our customers' lives and solving social issues, we will further enhance the quality of health management by addressing the health of women, who account for nearly half of all Group employees.

<u>Promotion of women to management positions in the medical</u> business

Currently about 40%  $\Rightarrow$  Target 50%. (Reference : 25% target for the entire group )

⇒ Launch a new brand "est're"for women under the supervision of obstetricians and gynecologists.

# <Reference>

**RESORTTRUST GROUP** 

# < Reference > Topics for Fiscal Year 2021

**RESORTTRUST GROUP** 

- (1) Establish a website on sustainability for the Resorttrust Group. Promote efforts toward SDGs and ESG management.(April 1, 2021)
- (2) Announcement of Membership Sales Launch for New Courses of "HIMEDIC Yamanakako Club" (April 13, 2021)
- (3) Notice Concerning Abolishment of Officers' Retirement Benefits System and Introduction of a Restricted Share Compensation System (April 14, 2021)
- (4) Notice Concerning Rollout of Medium-Term Management Plan "Connect 50" and establishment of the "Resort Trust Group Identity" (May 14, 2021)
- (5) Held without spectators of the Resorttrust Ladies golf championship was held at St. Creek Golf Club.(from May 27 to May 30, 2021)
- (6) Our First Property that Integrates a Hotel and Art Museum Announcement of Membership Sales Launch for "SANCTUARY COURT TAKAYAMA ART GALLERY RESORT" (June 21, 2021)
- (7) The Dunlop Srixon Fukushima Open was held at Grandee Nasu Shirakawa Golf Club's course. (from June 24 to June 27, 2021)
- (8) Notice Concerning Disposal of Treasury Shares as Restricted Share Compensation.(June 29, 2021)
- (9) Notice Concerning Resolution of Matters Associated with Treasury Share Acquisition.(June 29, 2021) (Treasury share acquisition based on the Articles of Incorporation pursuant to the provisions of Article 165, Paragraph 2 of the Companies Act)
- (10) Notice Concerning Progress and Completion of Treasury Share Acquisition (August 3, 2021)
- (11) Notice of Application for Selection of New Market Category" Prime Market" (September 14, 2021)

# 

**RESORTTRUST GROUP** 

(Billion yen)

					(Difficil yell)
				2021/9	
	2019/9	2020/9	2021/9	Progress rate	2022/3
	results	results	results	of contract	revision targets
				(cumulative)	
SANCTUARY COURT TAKAYAMA			20.5	38.7%	40.6
The KAHALA Club Hawaii		0.3	0.2		0.5
Yokohama Baycourt Club	11.4	12.0	1.0		2.0
Laguna Baycourt Club	6.8	3.1	0.7		1.4
XIV Rokko SV	0.5	(0.4)	4.6	72.3%	6.6
Ashiya Baycourt Club	4.7	8.9	0.3		1.4
XIV Yugawara Rikyu	1.6	(0.9)	5.3	90.0%	8.1
Other Hotels	5.7	3.1	5.3		9.1
Hotel Membership Total	30.8	26.1	37.9		69.8
Golf	0.2	0.4	0.5	_	0.7
HIMEDIC	2.9	2.9	3.7		6.8
Total	33.9	29.4	42.2		77.3

<sup>\*</sup> Progress rate of the total contract amount

# < Reference > Sales of Membership Segment FY2021

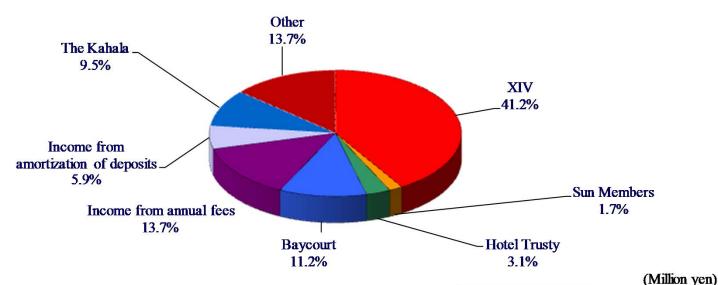
(April to September) RESORTTRUST GROUP

(Billion yen)

		2019/9 results	2020/9 results	2021/9 results	2022/3 revision targets
SANCTUAR	Y COURT TAKAYAMA			17.4	${<}$ 34.4
The KAH	IALA Club Hawaii		0.1	0.1	0.2
Yokohai	ma Baycourt Club	$\left  \begin{array}{c} 10.3 \end{array} \right $	$\left  \left\{ 10.4 \right  \right $	0.8	1.7
Laguna	a Baycourt Club	6.2	2.7	0.6	1.3
XI	V Rokko SV	0.4	(0.3)	4.1	6.0
Ashiya	a Baycourt Club	4.3	7.9	0.2	1.3
XIVY	Yugawara Rikyu	1.4	(0.9)	4.0	6.5
О	ther Hotels	4.7	1.7	3.7	6.2
Hotel M	Membership Total	27.4	21.7	31.0	57.6
Defended Solog	Yokohama Baycourt Club	{ (5.5)	+20.1		
Deferred Sales	Takayama		_	(9.5)	-(18.8)
1	All Hotels	21.9	41.8	21.5	38.8
	Other	0.3	0.3	(0.6)	(0.8)
Membersh	ip Operations Total	22.2	42.0	20.9	38.0

# < Reference > Sales of Hotel and Restaurant Segment FY2021

(April to September) RESORTTRUST GROUP



2019/9 2020/9 2021/9 2022/3 results results results revision targets XIV 10.207 14,161 28,924 17,636 Sun Members 589 1,484 2,392 520 1,075 Hotel Trusty 854 2,614 3.243 3.846 Baycourt 4.794 2,851 8,487 Income from annual fees 4.247 4,724 9,356 4.182 Income from amortization of deposits 2,025 4.149 1,788 1.756 The Kahala 3,272 7,654 3,735 1.904 Ж Other 4.394 2.800 4,687 9.328 Total 42,167 34,382 72,000 25,143

<sup>\*</sup>Reclassified under extraordinary losses income as they represent income during the facility closure period(annual fees(873) million yen, amortization of deposits (359) million yen.

# 

# <HOTEL>

	2019/9 results	2020/9 results	2021/9 results
XIV	987	536	770
Sun Members	212	39	48
Hotel Trusty	348	90	124
Baycourt	152	90	131

2022/3		
revision targets		
1,544		
123		

< Reference > (Thousands)

O	cc	upa	anc	y	rat	tes

	2019/9 results	2020/9 results	2021/9 results
XIV	52.9	29.7	43.6
Sun Members	61.8	13.1	25.9
Hotel Trusty	88.3	18.8	30.2
Baycourt	46.0	28.0	34.1

(	%	

289

2022/3
revision targets
44.3
30.1
38.1
38.4

Spending per visitor

	2019/9 results	2020/9 results	2021/9 results
XIV	17,857	19,039	18,387
Sun Members	11,273	10,238	9,618
Hotel Trusty	9,314	9,487	8,675
Baycourt	31,497	31,372	31,335

(yen)

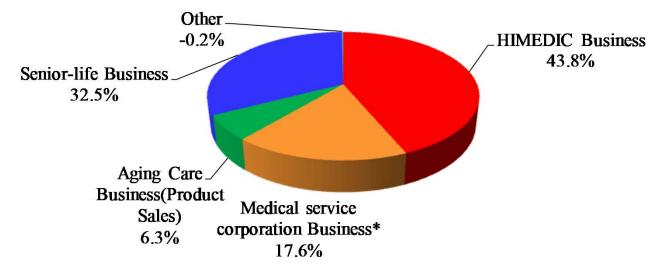
# **Operational Structure Under State of Emergency Declared** in 2021 (in Some Areas)

RESORTTRUST GROUP

◆ Are	as subje	subject to emergency measures and COVID-19 containment measures (Locations of Company facilities_ November 9, 2021)										
	Apr.	May	Jun.	Jul.	Aug.	Sep.	Oct.	Nov.	Changes			
Hukushima									Measures under the declaration of a state of			
Tokyo	j	Emergency m	easures					_ <u>E</u>	emergency			
Kanagawa		COVID-19	containment	measures				ftin	Closing time of restaurants, lounges and bars changed to			
Yamanashi								g re	8 p.m. (No alcoholic served.)			
Shizuoka								quo	●COVID-19 containment measures			
Aichi								ests of a	Closing time of restaurants, lounges and bars changed to			
Gifu								to a	8 p.m. (alcohol served only 7 p.m. In some areas,			
Mie								Lifting requests to operate shorter hours (locations of all facilities of the Company)	alcoholic beverages are not served.)			
Shiga												
Osaka									• Even during times other than when the above			
Kyoto								ort the	measures were issued, prefectural governments had requested that restaurants, lounges, and bars be closed			
Hyogo								er h	at around 8 to 9 p.m.			
Ishikawa					du	Prefectural governments where the provision of food						
Kumamoto			any				s S	and beverages to guests is not subject to the request				
Kagoshima								<u> </u>	(Yamanashi, Shizuoka, Gifu, Mie, Shiga)			
			En	ergency i					asures, Facilities subject to requests from prefectural			
					gove	ernments 1	to operat	e shorter h	ours, etc. (April 1 to November 9)			
XIV•I	Tokyo Baycourt, Yokohama Baycourt, Laguna Baycourt, Ashiya Baycourt, XIV Nasu Shirakawa, XIV Hakon Rikyu, XIV Yugawara Rikyu, XIV Kyoto Yase Rikyu, XIV Arima Rikyu, XIV Rokko Sanctuary Villa, XIV Awajishima, XIV Naruto						· ·					
KAHA	THE KAHALA HOTEL & RESORT YOKOHAMA											
Trusty	Trusty  Nihonbashi Hamacho, Tokyo Bayside, Nagoya Sakae, Nagoya Shirakawa, Shinsaibashi, Osaka Abeno, Kol Kyukyoryuchi, Kanazawa Korinbo, Kumamoto							Nagoya Shirakawa, Shinsaibashi, Osaka Abeno, Kobe				
Sun M	Iembers		Hirugano, Kyoto Saga, Kumihama, Beppu									

# < Reference > Sales of Medical Segment FY2021

(April to September) ESORTTRUST GROUP



(Millions yen)

	2019/9	2020/9	2021/9	2022/3
	results	results	results	revision targets
HIMEDIC Business	8,211	8,490	9,127	18,377
Medical service corporation Business*	3,043	2,549	3,676	7,349
Aging Care Business(Product Sales)	1,282	1,157	1,307	2,778
Senior-life Business	5,645	6,587	6,771	13,758
Other	1,347	(19)	(42)	36
Total	19,532	18,764	20,840	42,300

<sup>\*</sup>Operation support for general medical service business, etc.

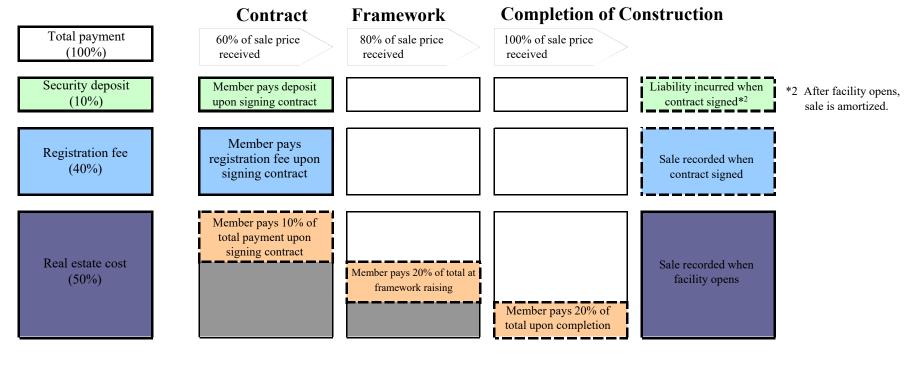
# Senior residences and private nursing homes>

	2019/9	2020/9	2021/9	2022/3
	results	results	results	revision targets
Occupancy rates(%)	86.5	87.3	88.4	94.2
number of rooms	2,100	2,100	2,095	2,095

# < Reference > Income and Accounting for a Core XIV Facility

(Before completion of construction)

**RESORTTRUST GROUP** 



Example: Membership price of 10 million yen

Security deposit	it: 1 million yen							
Registration fee	e: 4 million yen							
Real estate:	5 million yen							
Total contract	unio univi							
	10 million yen							
Sale amount recorded								

Contract	Framework	Completion of Construction	At Opening								
1 million yen											
4 million yen											
1 million yen*1	2 million yen*1	2 million yen*1									
6 million yen	2 million yen	2 million yen									
4 million yen			5 million yen*1								
*1 The real estate cost is	*1 The real estate cost is deferred until the facility opens and is treated as										

\*1 The real estate cost is deferred until the facility opens and is treated as revenue after the facility opens.

At Opening

Recorded

Balance-sheet liability
recorded \*2
Sale recorded (when
contract signed)
Sale recorded (when
facility opens)

5 million yen\*1

Cost of Sales 3.5 million yen

Annual fee:
0.13 million yen

**Earnings** 

<sup>\*2</sup> After facility opens, sale is amortized.

# 

≪ Method of recording sales and income from property before completion of construction ≫ P.36 Registration fee treated as Sales upon signing.

Sales or Cost of the real estate

deferred until the Hotel opens

\*Discribed "+" is in realized period. And discribed "()" is in unrealized period.

(billion yen)

							(billion yen)	
		Results for 2	2Q FY2019 9/9)	Results for 2	2Q FY2020 20/9)	Results for 2Q FY2021 (2021/9)		
Contract amount of probefore completion of con	Yokohama	10.3billion	Vokohama	opened on	Takayama	17.4 billion		
Deferred sales and income fr	Deferred sales and income from properties		Income	Sales	Income	Sales	Income	
Yokohama Baycourt	- Value deferred	(5.4)	(1.8)	+20.1	+7.1			
SANCTUARY COURT TAKAYAMA	value deferred					(9.5)	(3.7)	

# <Reference> Effects of Deferred Revenue from properties before hotel opening (FY)

Method of recording sales and income from property before hotel opening P.36
Registration fee treated as Sales upon signing.
Sales or Cost of the real estate
deferred until the Hotel opens

Discribed "+" is in re	alized period. And disc		or FY2014	Results fo	r EV2015	Daculte f	or FY2016	Results fo	-EV2017	Results fo	- EV2010	Daculta fo	т FY2019	Danite f	r FY2020	Targets for	- T-V-202 1
Fisca	al year		15/3)	And the Control of th	16/3)		17/3)	(201	234420000000000000000000000000000000000		200-200 - 2003-40000900-000		2020/3) (2021/3)		2012 STORY OF STREET AND STREET	(2022/3)	
	unt of properties on of construction	(XIV Yr 9.2 l (XIV To	ugawara) billion ba Bettei) billion	(XIV Ro 4.5 b (Ashiya I	okko SV) illion Baycourt) billion ugawara)	(Laguna 20.0 (XIV Ro 3.2 t (Ashiya	Baycourt) billion bkko SV) billion Baycourt) billion	(Yokohama 7.2 b (Laguna I	a Baycourt) illion Baycourt) billion kko SV)	(2019/3) (Yokohama Baycourt) 13.0 billion		, ,		Yokohama opened		(Takay	rama)
Deferred sales and income from properties		Sales	Income	Sales	Income	Sales	Income	Sales	Income	Sales	Income	Sales	Income	Sales	Income	Sales	Income
SANCTUARY	Value deferred															(18.8)	(7.0)
COURT TAKAYAMA	Value realized																>
Yokohama Baycourt	Value deferred							(3.5)	(1.2)	(6.2)	(2.1)	(10.5)	(3.4)				
т оконаша ваусошт	Value realized												>	+20.1	* +7.1		
Laguna	Value deferred					(10.2)	(3.2)	(10.4)	(3.4)								
Baycourt	Value realized								>	+20.5	* +7.1						
XIV Rokko SV	Value deferred			(2.1)	(0.4)	(1.4)	(0.3)	(1.1)	(0.2)								
211 V RORRO 5 V	Value realized						<u> </u>		>	+4.7	* +1.1	]					
Ashiya	Value deferred			(15.3)	(5.4)	(6.1)	(2.2)					_					
Baycourt	Value realized					l		+21.2	* +8.2								
XIV	Value deferred	(4.7)	(1.3)	(5.5)	(1.7)	J,.											
Yugawara Rikyu	Value realized			١		<b>→</b> +10.2	<b>*</b> +3.4										
XIV Toba Bettei	Value deferred	(6.3)	(1.7)														
(From FY 2013)	Value realized			+9.8	<b>*</b> +3.0	]											
Value affecte	d(Single Year)	(11.0)	(3.0)	(13.2)	(4.6)	(7.5)	(2.3)	+6.2	+3.4	+18.9	+6.1	(10.5)	(3.4)	+20.1	+7.1	(18.8)	(7.0

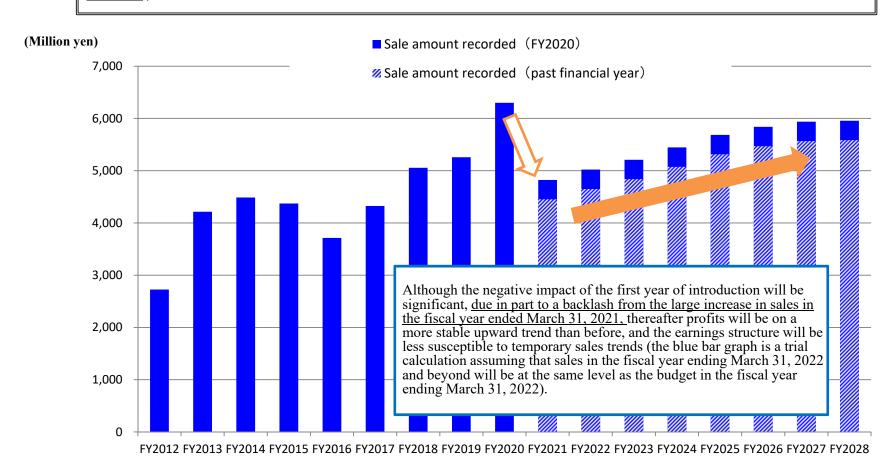
# < Reference > Effect of change in revenue recognition standard

RESORTTRUST GROUP

**<Effect of change in revenue recognition standard (HIMEDIC registration fees)>** 

From the fiscal year ending March 31, 2022 onward, registration fees associated with sales will be pro-rated over a period of 8 years.

⇒The amount recorded for the year is recalculated by taking into account past sales over the most recent 8 years. (As a result, the amount recorded in the fiscal year ending March 31, 2022 will be at the same level as the average of the sales amount for each single year from the fiscal year ended March 31, 2013 to the fiscal year ending March 31, 2022.)



# ご一緒します、いい人生



# Resorttrust, Inc. IR Division

https://www.resorttrust.co.jp/english/ir/

# Disclaimer Regarding Forward-looking Statements

Any statements in this presentation document, other than those of historical fact, are forward-looking statements about the future performance of Resorttrust, Inc. and its group companies, which are based on management's assumptions and beliefs in light of information currently available, and involve risks and uncertainties. Actual results may differ materially from these forecasts.